

Vol.5 - Nº 3.


November 1991.



### FOR SPECTRUM AND SAM USERS









Get In Tune With

**CHORDMASTER** 

£1.25 [UK R.R.P.]

ISSN 0963-8598.

# SPECTRUM AND SAM COUPE UTILITIES

SAM DICE DISC UTILITY: NEW!

Features READ, BACKUP, RECOVER erased files/lost data, REPAIR directories, DISC CHECK, LOCK OUT bad sectors, SEARCH for string, RENAME files, FORMAT all or just one track. £12.95 on Disc.

CD2 TAPE TO SAM DISC UTILITY: NEW!

Transfer THE VAST MAJORITY of your Spectrum tapes to SAM disc. Gives superb Spectrum tape compatibility. VERY EASY to use. £10.95 on Disc.

SP7 TAPE TO +3 DISC UTILITY: NEW!

Transfer tapes to +3 disc. Now comes with a BEGINNER'S Manual, an ADVANCED User Manual and an Encrypter Demo Tape. Also has a superb DISC CATALOGUER. Will now transfer FULL 128K programs. Includes SP' Companion - Shows how to transfer many games. Supplied on DISC at:- £14.95.

SP7 COMPANION VOL 2:

TRANSFERS 100+ GAMES. Needs SP7:- £4.95

SC7 UTILITY: NEW!

Latest TAPE to TAPE backup utility. Will backup virtually ANY program. Price:- £9.95 on Tape.

DMS +3 DISC MANAGEMENT SYSTEM:

NEW Version 1.1 now with printout, high capacity formats AND extended directories. Organise all your disc files. LARGE database; FAST search, EASY to use. £14.95 on disc.

D.I.C.E. PLUS THREE DISC UTILITY:

NEW Version 3.0 Now with high capacity format, data printout and disassembler. LOCK-OUT faulty sectors; RECOVER erased files and much more. Very easy to use. "An excellent package", CRASH Oct'88. £14.95 on disc.

SPECTRUM MACHINE CODE COURSE:

FULL course from beginner to advanced level. Applies to ALL Spectrums. Suitable for ALL. Free Disassembler and Editor/Assembler:- £20.00.

DB2 PLUS 3 DISC BACKUP UTILITY: NEW!
Backup +3 PROTECTED discs to DISC or TAPE; Easy to use; Handles Multi-Loads
and now even MORE discs:- £14.95 on Disc.

PLUS 3 DIARY & FILING SYSTEM:

NEW version 1.1 with full printout. Superb filing system/diary for the +3 with LARGE database, fast search/retrieve and Biorhythms:- £12.95 on Disc

STILL AVAILABLE: SD5 Tape to M/D Utility; SO5 Tape to Opus; MT1 M/D Toolkit; SC6 Tape Utility; SW1 Tape to Wafadrive; CT2 SAM Tape Utility; SM1 Multiface Suite - please ring for FULL Details.

MONEY BACK GUARANTEE - BUY WITH CONFIDENCE.
UPDATES: SEND & NEW PRICE + OLD DISC FOR LATEST VERSION.

Send Cheque/P.O. to:- "KOBRAHSOFT" Dept F,

<u>Pleasant View, Hulme Lane, Hulma, Longton, Stoke-on-Trent, ST3 5BH.</u>
Overseas: Europe add £1 p&p per item, Others please add £2)

Send SAE (9"x5") for detailed catalogue - please mark envelope "ENQUIRY".

For more information please phone 078 130 5244

Access, Visa Welcome - Please phone above number. (24 Hour, 7 Day Service for FAST Mail Order)

### CONTENTS

Vol.5 № 3.	Nove	ember	1991.
News On 4 The Editor Specific Short Spot Machine Code William C	aks	4.	.7 .9 .13 .17 .21 .23 .25
THIS MONTHS ADVERTISERS:-	ARABOMAN PUBLISHING ALL FORMATS SHOW BETASOFT BETTERBYTES B.G.SERVICES BLUE ALPHA ELECTRONICS CHEZRON SOFTWARE FRED JAMES BROWN KOBRAHSOFT LERM PBT ELECTRONICS S.D.SOFTWARE SIGMASOFT SOUTH WALES COMPUTER FAIR STEVE'S SOFTWARE TEACHERS PET	24 12 24 30 30 2 8 5 22 30	Cover

### FORMAT ISSN 0963-8598. (C)Copyright 1991 FORMAT PUBLICATIONS. All Rights Reserved.

No part of this publication may be reproduced, in any form, without the written consent of the publisher. FORMAT readers may copy program material only for their own personal use. While every effort is made to ensure accuracy in FORMAT the publisher will not be held liable for any errors or omissions.

FORMAT is published by FORMAT PUBLICATIONS.

34, Bourton Road, Gloucester, GL4 OLE, England.
Telephone 0452-412572. Fax 0452-380890.

Printed by D.S.LITHO. Gloucester. Telephone 0452-23198.

# NEWS ON 4

#### NEW COMPUTER EXPRESS CLOSED

After a long period of falling editorial standards and falling circulations Future Publishing have pulled the plug on New Computer Express.

Having totally alienated everyone who doesn't own a PC, Amiga or ST by nearly doubling its cover price to include a so called "Free Disc" NCE had been walking a tight rope for several months. For Spectrum & SAM owners the only thing worth reading was Robin Alway's column which was sometimes given only half a page.

The Bath based company, who also publish several monthly titles including the games glossy 'Your Sinclair' say they will now concentrate on their single computer mags.

Little news coverage was given to 8 bit machines and software, indeed many items were published that ran-down machines. They seemed to have a particular axe to grind where the SAM Coupe was concerned.

While it is sad to see any computer magazine close down, this is one that will be missed less than others. It now leaves the weekly scene with only Micro Computer Mart on the shelves.

### BIG BLUE JOB CUTS....

20,000 jobs are to go world-wide following a massive 80% down-turn in profits at IBM. Bosses of the massive U.S. based computer company have been forced into the cuts due to rising competition from Japanese micro manufacturers. About 1,000 jobs are to go out of the 18,000 here in the UK and other staff are to have their wages frozen.

Company president John Akers hit American headlines early this year when he issued a warning to IBM's staff which said "sell or be sacked". Despite many cost cutting exercises projected profits have dropped from £600 million to just £100 million.

#### NEW SHOWS AROUND THE COUNTRY

A new company have jumped into the computer show scene with plans for shows all over the UK. Computer Technology Fairs, based in Brighton have already held shows in Maidstone, Brighton and Southampton. Other shows for your diary are in Manchester on the 1st December, Birmingham on the 12th January and Brighton on the 25th January. Entry is a very reasonable £2.50 for adults or £1.50 for kids.

For more details contact CTF, 16 Manor Road, Brighton, BN2 5EE. Tel: 0273 607633

### FRED SOFTWARE....

Colin MacDonald, producer of the renowned disc mag FRED for the SAM Coupé, is branching out into commercial software.

The first release IMPATIENCE is in fact two games for the price of one. simple TRILTEX is a but very frustrating game of skill. THE VIKING GAME is described as an authentic conversion of a thousand year old board game. Ιt requires similar playing skills to chess and draughts but playable by teams as well as just two players.

IMPATIENCE is available now. For more details send a stamped addressed envelope to FRED, 40 Roundyhill, Monifieth, Dundee, DD5 4RZ.

### SAM GETS A COMET

Yet another assembler for the SAM Coupé has been launched by Revelation, the software arm of SAM Computers.

Called COMET it has been written by Edwin Blink who has become famous for his sound samples on PD discs. The assembler works with both 256K and 512K machines and a full review by Carol Brooksbank will appear next month.

Also from Revelation this month comes the long awaited game 'Prince Of Pursia' which received very good

reviews when published by Domark on 16 bit machines. The graphics are superb. For more details contact SAMCO on 0792 700300.

### E.E.C. THREATEN PC IMPORTS

For over two years the European Community have been imposing hefty import tariffs on imported Japanese printers. Now there is talk of extending the tariffs to ready assembled PCs.

Amstrad, and several other European computer companies, have been closing down factories in favour of far east production. Tariffs are seen as one way to keep some production in Europe.

### AMSTRAD DROPS 3 INCH DISCS

Amstrad are to stop distributing the 3" discs, needed by +3; PCW & CPC owners, when existing stocks are exhausted. The move comes at a time when several smaller disc manufactureres in the Far East have closed their 3" production lines to switch to 3.5" which are fast taking over from 5.25" as the industry standard.

For several years the Spectrum+3, Amstrad PCW and the Amstrad CPC 6128 have been the only machines produced with 3" discs. Amstrad's sales of blank discs therefore represent a large slice of world 3" sales. How long Maxell, the only remaining source, will continue is unsure.

### ULTIMATE HACKING

SIGMASOFT have released what they describe as the Ultimate Hacking Pack for the Spectrum.

Sold on tape at £8.99 the package of six programs will work on any Spectrum from the rubber-keyed 48K up. It comes complete with instructions including examples, and expert hints and tips.

News Credits: David Bush, Andy Stone.

URGENT we need your news. Anything you think other people should know about. Items printed earn contributor 3 month extra subscription (please claim when renewing).

### PBT ELECTRONICS

P.B.T. Electronics Ltd., Unit 17, Port Talbot Workshops, Addison Road, Port Talbot, West Glamorgan, SA12 6HZ. Tel No. 0639 885008

All prices include VAT
POSTAGE: Printers/Computers £5.00
All other products £1.00
Make Cheques/Postal Orders Payable
to PBT Electronics. Allow 28 days
for UK mainland delivery.

MGT DISC DRIVES AND PLUS D INTERFACES REPAIRED 3 MONTH GUARANTEE GIVEN ON REPAIRS Please phone before sending repairs.

# SOUTH WALES COMPUTER FAIR

## Sunday December 1st

### AT THE AFAN LIDO - PORT TALBOT

THIS WILL BE THE ONLY EVENT OF IT'S KIND IN WALES THIS YEAR.

JUST IN TIME FOR CHRISTMAS TO GET THE BEST ADVICE AND CHOICE IN COMPUTER HARDWARE AND SOFTWARE.

### TWO COMPUTERS GIVEN AWAY ON THE DAY

### DOORS OPEN 10am TO 4pm.

Entry on the day - £2.50 adult £1.50 child under 14yrs. Special Offer. Order your tickets by post and save money. Advanced tickets £2.00 adult £1.00 child.

(send cheque/P.O. to: Blue Alpha Electronics, Ynysforgan Farm, Morriston, Swansea, SA6 6QL.

TRADE ENQUIRIES WELCOME TELEPHONE 0792 310865 between 2 & 4pm.



I'm pleased to announce that we are who want to go beyond playing games. relaunching the ARTIST II. Written by Bo Jangerborg several the program is the best art package announce a new service especially for ever produced for the Spectrum. It has Christmas. Yep, solve a Christmas now been completely converted for present problem and give someone a DISCIPLE/PLUS D disc systems. The disc years pleasure reading FORMAT by contains both 48K and 128K versions of together with the program page-maker software, sprite designer programs. A other utility completely new manual has been produced, written for us by Carol Brooksbank. The order code is SPD-001 and the price to INDUG members is #16.95 (a saving of #3 on the retail price) please state 5.25" or 3.5" disc on your order. Here is one program that I can safely say every Spectrum user should have.

I would now like to give one last reminder to members who subscribed prior to the 1st January 1991 using the special form sent out with SAMs until August last year. Any of you who have not sent in your stamped addressed envelope to claim your free stamped copy of our SAM Demo Disc should do so now as the offer will close at the end of this month. Following the success of this first SAM Demo Disc, I would like to do another. So I'm looking for suitable items. Demos, utilities,: screen\$ files, in fact anything that you think might interest other SAM an item Anyone who has published will receive a free copy of the new disc when it is ready and I intend to make a special award to the producer of the item I think most uses your Send features. contributions as soon as you can to the usual address.

is now the only monthly FORMAT

As promised in last months News On 4 magazine for Spectrum and SAM users highly acclaimed So, in response to demands readers, I am pleased to subscription for giving them a Christmas. All subscriptions received here by first post on Wednesday 18th December will be posted out the day they arrive. As an extra we will Christmas card in the include а envelope for you with a brief message. friend's Just send your relative's) full name and address and included. want you message together with a cheque for £12 (£16 overseas, £25 airmail) and your name and membership number.

> This month sees the results of our Summer Membership Drive and the full launch of its replacement that will run through the winter months. While I leave it to Jenny to give the details I would like to give my personal thanks to all who introduced members.

> UK readers will be pleased to hear that we have been able to negotiate a £1 discount for entry to any of the All Formats shows between now and Christmas. You will find the special voucher enclosed. I hope to be at both the London shows, and the Birmingham show. Nev Young will be flying the FORMAT flag in Leeds and Glasgow.

> Next months issue is of course the Christmas issue. It should go out from here as normal but with the Christmas post it may take a little longer to reach people.

Bob Brenchley. Editor.

### SAMTAPE 4M

- \* Makes sam act as a spectrum
- \* Works on most programs
- \* EASY COPY PROGRAMS TO DISK/TAPE
- \* ACCEPTS +D/DISCIPLE SNAP SHOTS
- \* EMULATES TASWORD 2, DTP BY PCG
- \* LLIST+LPRINT, ETC. ALL KEYS WORK \* SCREEN COPY, SEARCH, ETC. \* FILE COMPRESSION SAVES 10-60%

- CHANGE PALETTE COLOURS.
- \* CONVERTS MESSENGER FILES INCL.
- COMPRESSION SAVES 25-90%

ROM2 + DISK ONLY - COST £11.99

### ASSEMBL

ASSEMBLER - FULL SCREEN EDITOR, AUTO TAB, LIST LABELS, HEX/BIN/DEC, DUMPS, PRINTER, ERROR MESSAGES ETC. INCLUDES DISASSEMBLER + MONITOR/SINGLESTEP TO DEBUG CODE. 64 COL SCREEN. SCRATCH PAD. INCL 256+512K VERSIONS £10.99



---

U

M





### SAMDIS

- \* DISK MANAGER + DOCTOR
- \* REPAIR/VERIFY TRACKS
- \* 1/2 DRIVES + 256/512K SAMS
- \* EASY + V.FAST FILE COPIER
- \* MAX 5 SWOPS FOR FULL DISK
- \* SUPERB ERASE, UNERASE, ETC \* FULL INFO INCL TO PRINTER
- \* BOOT PROGRAM. RAVE REVIEWS

ON DISK FOR ONLY £10.99

### SAM ADDRESS/PHONE MANAGER

5000 ADDRESSES AND/OR PHONE NUMBERS A DISK. SEARCH/AMEND/ALPHABETIC SORT. PRINT LABELS, ETC. HOME/BUSINESS, £8.50

### M TOOL

INCL SAM ASSEM.3 + REVERSE ASSEMBLER (MAKES S.FILE FROM CODE), 2ND DISASSEM, GUIDE FOR WRITING CODE ON SAM, MEMORY PAGING, ROM/RAM, EXAMPLES, ETC. £14.50

- \* SUPERB UPDATE SERVICE
- MONEY BACK GUARANTEE

TAPE UTILITY D - TAPE TO TAPE BACK UP OF MOST SPECTRUM PROGRAMS. CONVERTS MANY FOR RELIABLE LOADING - £8.50.

TRANSPACK 2 (TP2) - TAPE TO DISK/M-DRIVE TRANSFER. 1000'S OF PROGRAMS INCL CLICKY, FIREBIRD, SPEEDLOCK. £11.99 NOT FOR NOVICE. INFORMATION BOOKS 1,2,3. £2.50 EACH. INFO OF 100'S OF TRANSFERS TP2 CAN'T DO AUTOMATICALLY.

Z80 TOOLKIT - "BRILLIANT PACKAGE" - YS 7/88. M/CODE PACKAGE SIMILAR TO SAM TOOLKIT. A REAL MUST! £8,99.

PLUS3MATE AND MICROMATE - SIMILAR TO SAMDISK BUT FOR +3 AND M/DRIVE RESPECTIVELY. WILL CLONE, COPY FILES, SECTOR EDITOR ETC. SUPERB DOCTOR/TOOLKIT. +3MATE £12.99. MICROMATE £11.99

#### HARDWARE SPECIALS SAM

SAM COUPE + 1 DISK - £200 INCL SAMTAPE 4 SAM DRIVES, INTERFACES, MESSENGER, ETC. FOR SPECIAL PHONE

UK POST FREE, +£1 EUROPE, +£2 REST. DISKS 3" £2.20 EACH, 3.5" 65P EACH. ALL MIN 4 POST FREE. SAE FOR DETAILS. PROP.L.EVANS. TEL (091) 2533615. LERM, DEPT F09, 11 BEACONSFIELD CLOSE, WHITLEY BAY. NE25 9UW.

# SHURT - SPUT

By: - John Wase.

Let me start by admitting - I'm not perfect. I will therefore start this month's column with the heading "Clagners". John Redfern of Forest Hill draws my attention to one of these I made when his program was printed - the original line 10 seemed to have vanished. This should read as follows:

10 POKE @0,0: CLEAR 31999: BORDER 6: PAPER 6: INK 1: CLS: LET B\$="": LET DR=1

Without this, the program comes to a sudden and inexplicable halt on the first screen. My grateful thanks to you, John, and apologies to all readers who were baffled by this.

Next, a program from Leon Volausek of Pen-y-Graig Wen, Pontypridd, South Wales, who uses a Spectrum and +D with Betterbytes' "Filemaster", which he uses a great deal. All Leon's access codes to get into his files are kept on a separate directory file which, itself, needs a password. A change of disc along with a reorganisation, and the inevitable happened - Leon forgot new password, and hadn't, of course, written it down. Fortunately, he eventually remembered it. Scared of what might have happened and having read the recent article by Ray Bray on Filemaster files in "Format" vol 3 No 6. Leon came up with this little program which finds the password, unscrambles it and prints it out. At the risk of being sued, lynched for permitting espionage and generally dragged through the mire, I decided that on balance, it was well worth printing. After all, you've got to have someone who knows this system very well and who is dedicated, and who has this program, and really wants to know what is on your files, and has access to your system before anything untoward will happen. For anyone

without this knowledge - well, all he's got to do is to get a disc, copy it and use any one of a number of ASCII code readers on each sector which he reads in - it's nearly as tortuous and equally improbable.

The password is in Q\$ and is decoded by deducting the OFFSET from the CODE of the character to give the true character in line 150. When entering the file name, you do not need to enter the Disc File Extension, and you should write protect your disc with the file on in case of any error occurring. Finally, the astute will have noticed that there is an odd line 105 - which breaks the otherwise uniform sequence. This was a vital afterthought by Leon (many thanks for the follow-up letter), all of whose discs are password protected, and who therefore didn't think of eventuality until nearly too late. The extra line merely tests to see if a password was used at all.

- 10 REM \* LEON VOLAUSEK 9/91 \*
- 20 REM \*\*FIND FILEMASTER FILE PASSWO RD\*\*
- 30 REM \*\*Acknowledgements to RAY BRA
  Y's article in FORMAT vol.3 No.6
- 40 BORDER 0: PAPER 0: INK 7: BRIGHT 1: CLS
- 50 INPUT "PLEASE ENTER NAME OF FILE "; LINE F\$
- 60 PRINT "Write protect disc with fi le:-";'F\$
- 70 PRINT ''"Place disc in drive :- ANY KEY": PAUSE 0
- 80 OPEN #6;d\*; "D\_"+F\$IN
- 90 INPUT #6;A\$;B\$;A;B;C;D;E;OFFSET;Q \$
- 100 CLOSE #\*6
- 110 PRINT ''"scrambled password is ";
  OS
- 120 PRINT ''
- 130 DIM P\$(6)
- 140 FOR X=1 TO 6

150 LET P\$(X)=CHR\$ (CODE Q\$(X)-OFFSET
)
160 NEXT X
170 PRINT: PRINT
180 PRINT "Password is "; INVERSE 1;P
\$( TO 6)
190 STOP
9990 SAVE d1"FM"

It's nice to see so much stuff coming in for the Spectrum. I don't usually print loader programs unless they have some special feature. This one for +D discs is from our old friend L. G. Baumann of Cowies Hill, South Africa; it's unusual in that it's short, neat and does the business admirably. It prints out the directory in three columns, so normally only two keypresses are necessary to load a chosen file which highlighted is during loading. Include it on your discs as "AUTOloader", file 2, straight after the system file. Incidentally, it's much quicker with +SYSBeta, particularly with almost full discs. Constraints are minimal it won't load a program containing a keyword embedded in the name, and will only load code or screen files if the first or last character is a hash or a respectively. (SNAP screen files will therefore not load unless renamed). Suppose the screen's full. There's the file you want, and there's "SCROLL" as well. Pressing any key makes your file disappear, and your memory's nearly as bad as mine... Press BREAK followed by GO TO g (two presses on key g). Magic.

### Here it is:-

- 10 CLS: LET g=20: PRINT AT 0.0; BRI GHT 1; "(If Stop Scroll, Then 'GO TO g')";: CAT 1!: REM By L.G. Baumann.
- 20 PRINT AT 0,0;" "; BRIGHT 1;1;
  BRIGHT 0;" "; BRIGHT 1;
  2; BRIGHT 0;" "; BRIGHT 1;
  3; BRIGHT 0;" "; FOR n=97 TO
  118
- 30 PRINT AT n-97,10; INVERSE 1; CHR\$
  n; AT n-97,21; INVERSE 1; CHR\$ n: N
  EXT n: BEEP .2,29
- 40 PRINT #0; "Line & Number? ";: PAUS E 0: LET ms=INKEY\$
- 50 IF CODE INKEY\$<97 OR CODE INKEY\$>

- 118 THEN INPUT ': GO TO 40
- 60 PRINT #0;m\$;" ";: BEEP .1,23: PAU SE 0
- 70 LET n\$=INKEY\$: IF VAL INKEY\$<1 OR VAL INKEY\$>3 THEN INPUT ': GO T O 70
- 80 PRINT #0;n\$;" ";: BEEP .1,23: PRI NT #0; FLASH 1;"loading": LET a\$= "": LET r=(VAL n\$-1)\*11: LET y=(C ODE m\$)-97
- 90 FOR x=r TO r+9: LET b\$=SCREEN\$ (y ,x): LET a\$=a\$+b\$: NEXT x: PRINT AT y,r; BRIGHT 1;a\$: BEEP .3,22
- 100 IF a\$(1)="\$" OR a\$(10)="\$" THEN LOAD D1; a\$SCREEN\$ : STOP
- 110 IF a\$(1)="#" OR a\$(10)="#" THEN LOAD D1:a\$CODE : STOP
- 120 LOAD D1;a\$: STOP

Let's stick with the Spectrum for a while. Our old friend Bjorn Nyberg of Lennoxtown, Glasgow, is back again with a nice little snip - "deletion". This program was originally published in "Popular Computing Weekly" and erases lines or blocks you don't want any more. It's particularly quick just one snag, neither of us can remember the original author. My apologies, and, anonymous author, if you read this, do write in and let us know. All Bjorn has done is to adjust program to make it run more the smoothly - well that's what he says. but I know Bjorn's adjustments of old... Here it is...

9990 REM deletions

9991 DATA 33,0,0,205,110,25,229,33,0,0 ,35,205,110,25,209,205,229,25,201

9992 RESTORE 9991: FOR n=0 TO 18: READ a: POKE 23300+n.a: NEXT n

9993 INPUT "Enter lowest line number i n"'"block to be deleted: ";a

9994 POKE 23301,a-256\*INT (a/256): POK E 23302,INT (a/256)

9995 INPUT "Enter highest line number in": "block to be deleted: ";b

9997 POKE 23308,b-256\*INT (b/256): POK E 23309,INT (b/256)

9998 RANDOMIZE USR 23300

Now we'll move from the Spectrum to SAM for a while. Malcolm Perry of Kidderminster (nice to hear from you again, Malcolm) mentions that a while back he sent in an idea for locking out faulty sectors on Disciple/+D

discs. He's had a little think, and this routine for checking SAM discs from MasterDOS is the result (with acknowledgements to Nev Young for the basis of the idea).

- 1 REM \*\*\* SECCHECK \*\*\*
- 2 REM\*\*\* Malcolm Perry \*\*\*
- 100 FOR R=0 TO 128 STEP 128: LET T=0 S=1
- 110 ON ERROR GOTO 500: READ AT 1,T+R,S,65536, (800-T\*10-S+1)
  - 120 NEXT R: STOP
- 500 LET T=IN 255: LET S=IN 226: PRIN T T+R;" ":S
- 550 LET S=S+1: IF S=11 THEN LET S=1, T=T+1: IF T+R=80 THEN NEXT R: ELSE I F T+R>127 THEN STOP

560 GOTO 110

This is for drive 1. For drive 2, T=IN 241, S=IN 242 and the READ AT 1 is changed to READ AT 2.

This is all very well, but Malcolm can do much better than that. The next routine, "partlock" does what the last didn't do; it not only checks for dodgy sectors, it locks them out as well. This is done by putting a false directory entry at position 2. BE WARNED - anything written there will be exterminated! And with no prompts, messages or by-your-leave. YOU HAVE BEEN WARNED!

- 1 REM SAM MASTERDOS faulty sector lock out
- 10 REM move any program from P2 oth erwise it will be erased and ove rwriten.. WITHOUT WARNING
- 20 REM by M. PERRY
- 30 REM disc test
- 40 CLEAR 39999: LET w=0,c=0,ct=0
- 50 FOR r=0 TO 128 STEP 128: LET t=0 ,s=1
- 60 ON ERROR GOTO secerror : READ AT 1,t+r,s,65536,(800-t\*10-s+1)
- 70 NEXT r: ON ERROR STOP : IF CT=0 THEN CLS : PRINT "DISC OK": STOP
- 80 REM set file name
- 90 RESTORE 100: READ AT 1,0,1,40000 : FOR n=0 TO 14: READ r: POKE 40 256+n,r: NEXT n
- 100 DATA 8+64,83,69,67,84,79,82,76,7 9,67,75,0,0,0,0
- 110 REM clear old sector map
- 120 FOR n=11 TO 255: POKE (40256+n),

0: NEXT n

- 130 REM poke sector data
- 140 FOR n=0 TO c-1 STEP 2: LET t=PEE
  K (60000+n): LET s=PEEK (60000+n
  +1): LET x=INT (t-4)\*10+s: LET y
  =INT ((x+7)/8): LET z=x-(y-1)\*8
- 150 LET p=1: FOR m=1 TO z-1: LET p=p \*2: NEXT m
- 160 LET pk=PEEK (40270+y): LET p=p+p k: POKE (40270+y),p: NEXT n
- 170 REM resave directory
- 180 WRITE AT 1,0,1,40000
- 190 CLS : PRINT "ALL DONE": STOP
- 200 LABEL secerror
- 210 LET t=IN 225: LET s=IN 226: PRIN T t+r; " "; s
- 220 LET tr=t+r: LET ct=ct+1: IF tr>7
  9 THEN LET tr=tr-48
- 230 POKE 60000+c,t+r : POKE 60000+c+ 1,s: LET c=c+2
- 240 LET s=s+1: IF s=11 THEN LET s=1, t=t+1: IF t+r=80 THEN NEXT r: EL SE IF t+r>207 THEN GOTO 80
- 250 GOTO 60
- 260 SAVE "partlock"

Finally, Malcolm mentions that this is a minimal routine with no error trapping or checks, and is intended to be expanded as required by our readers.

Malcolm has already done this on "seclock" which is a machine code version which works under MasterDOS or SAMDOS, where it uses machine code and DOS hook codes to read a sector: SAMDOS is still much slower than the MasterDOS version. It also uses directory position 80 (p80) (usually free), having first checked to see what's there. It's too long and too complicated to include in this column; let's put it on the compilation disc, shall we?

Whilst we're on SAM, hands up those who remember Simon Brooks' "scrolly" program. I quess he's started something - Daniel Doore of North Ascot, Berkshire, has sent in his smooth scroller which uses "GRAB" and "PUT" to create the illusion of a smooth pixel scroller. Daniel admits that this is an illusion, since it actually shifts two columns of pixels at the same time. It's very effective, though, he says, and

customizable! Type it in and give it a whirl!

- 10 REM \*\*\*\* SAM SMOOTH SCROLLER \*\*\*
- 20 REM \*\*\*\*\* By Daniel Doore \*\*\*\*\*
- 30 MODE 4: CSIZE 8,8: BLOCKS 0: LET yos=-16: PALETTE 7,0 LINE 15
- 40 LET xcord=4,ycord=31,rightXcord= 240,leng=(rightXcord-xcord)+2
- 50 LET mess\$="SMOOTH SCROLLER BY Da n Doore of FRED fame...."+STRING \$(10," ")
- 60 FOR s=1 TO LEN mess\$
- 70 PRINT #0; PEN 7; AT 0,0; mess\$(s)
- 80 FOR x=0 TO 7 STEP 2.
- 90 GRAB t\$,x,16,1,8: PUT rightXcord, ycord,t\$
- 100 SCROLL 1,1,xcord,ycord,leng,10
- 110 PAUSE .6: REM Adjust this value to get the greatist smoothness-experiment!
- 120 SCROLL 1,1,xcord,ycord,leng,10
- 130 IF INKEY\$<>"" THEN CLS #: MODE 3
  : STOP
- 140 NEXT x: NEXT s: GOTO 60

Regrettably, that's all we seem to have room for. Do please keep on

sending in your snippets, particularly the small crisp ones; I'll be writing the new year's issue by the time I get the next lot (seems odd in October), so do try and keep things with a topical flavour.

A few words of guidence. Send any program material - however short - on disc, that way I can test it and there should be no problems when Bob comes to print it. Include as detailed an explanation as you can and please provide a print-out so I can see what it is about before I load the program. Remember SHORT SPOT is not just for programs and routines, I want lots of Hints & Tips as well.

Keep them coming to:-

John Wase, Green Leys Cottage, Bishampton, Pershore, Worcs, WR10 2LX.

Thank you, and see you next month.



YNYSFORGAN FARM, MORRISTON SWANSEA. SA6 6QL TEL. (0792) 310865 Cheques payable to

BLUE ALPHA ELECTRONICS

Please add £2 postage and packing per item and allow 28 days for UK mainland delivery. Technical support 2pm to 4pm Mon. to Fri

NEW: Finally, a MOUSE for the SAM Coupe. (RRP £39.99)
Now you can have the flexibility of MOUSE control in FLASH, from
BASIC using XMOUSE, YMOUSE and BUTTON, and in any games or
utilities which currently use the JOYSTICK port of the Coupe.

Still available: The VoiceBox (RRP £39.99) & Sampler (RRP £49.99)

Sale Madnew!!!

Coupe mouse — £29.99; VoiceBox — £29.99;
Sound Sampler (with free microphone) — £39.99

Sound Sampler (with free microphone) – £39.99

Special Deals – VoiceBox, Sampler, microphone and mouse for £85 +p&p

Sound Sampler, microphone (worth £15) + VoiceBox for only £60+p&p

Don't forget to add postage and packing charge to all orders.

# MITHOUT THE TERRS

### Part 4.

By: - Carol Brooksbank.

We start this month by setting up the variables for the first pass.

LD HL, WORKSP LD (FWS), HL LD HL, FILE LD (LSF), HL CALL NEXTSTR INC HL LD (CS), HL

The workspace start becomes FWS, because as yet no workspace addresses have been used. FILE is the address of the first string, and becomes LSF. CALL NEXTSTR and INC HL find the second string, which becomes CS.

CHKCS LD HL, (CS)
LD A, (HL)
CP EOF
JP Z, NEWLOW
PUSH HL
CALL NEXTSTR
INC HL
LD (NS), HL
POP HL
LD BC, WORKSP

This is the start of the loop which checks each string. The first byte of CS is fetched and checked to see if it is the EOF marker. If so, the pass is complete, the current LSF is the lowest unlisted string, and JP Z jumps forward to the routine which puts LSF in the workspace. Otherwise, we set up NS. The address of CS is preserved by PUSH HL. CALL NEXTSTR and INC HL find the start of the string following CS which is put in the NS variable. CS is retrieved by POP HL and the start of the workspace is put in BC.

CHKWS PUSH BC
LD A, (BC)
CP 0
POP BC
JR NZ, CHKADDR
PUSH BC

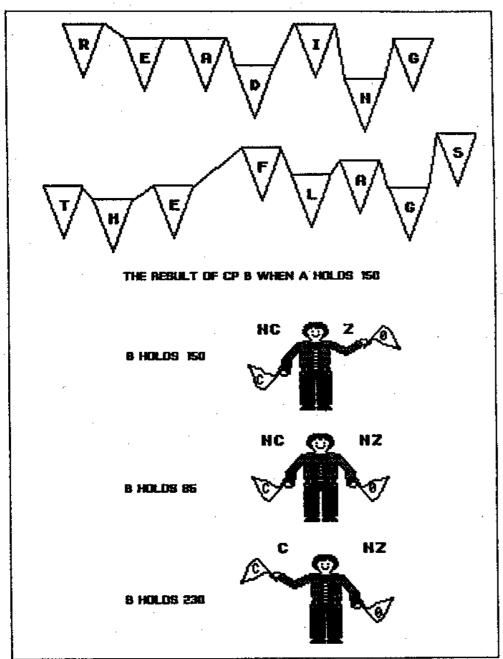
INC BC LD A, (BC) CP 0 POP BC JR Z, BYTES

Here the loop which checks whether CS is already listed starts. If it is listed, we don't need to check it any further. First, we check the workspace address. If nothing is listed there we have checked all the used workspaces and the string is not listed. If there is an address in the workspace we jump forward to check it against CS.

PUSH BC preserves the listed address. The first byte, its LSB, is checked. The stack must be balanced in case we have to jump, so POP BC comes before JR NZ, which will jump forward if there was anything in the byte.

If the LSB was empty, we check the MSB. If that too is empty we have arrived at the first unused workspace, and the program jumps forward to check CS against LSF. If not, it runs straight on to the routine which checks CS against the workspace address.

But before we go on, you must meet the carry flag. You already know the zero flag, which is set if the result of a calculation is 0. The carry flag is set if the result of a calculation will not fit in the register. So, if the result is outside the range 0-255 with a single register, or outside the range 0-65535 with a double register, the carry flag is set. If you have 150 in A, and try to subtract a bigger number, the carry flag will be set because the answer would be less than 0. If you tried to add 156 or more, the carry flag would be set because the answer would be above 255. The flag acts as a warning that register cannot hold the correct



#### FIG.1

answer to your sum so you must not proceed as though it does.

We can use the flags to tell whether a number is the same as the one in A, or is larger or smaller. So what use is that? Well, we could check whether the number in A is the code of a printable character. We know the Spectrum and Sam). CP 32 will set the zero flag if A holds 32, the code for a space. If 32 is bigger than the previous set, meaning that A holds something add two numbers, also using the carry

below the range of printable characters. If the carry flag is A holds set, something larger than 32 which might be an ASCII code, so then we check it against 127 by CP 127. Now if the zero flag is set we know A holds the code for (c). But if the carry flag is set holds something lower than 127, so A is holding an ASCII code. Fig. 1 shows how to read the carry and zero flags.

CHKADDR PUSH HL LD A, (BC) LD E, A INC BC LD A, (BC) LD D,A SBC HL, DE POP HL JR Z, GETNS INC BC JR CHKWS

This section of the program checks listed against a Ιt begins address. with PUSH HL because we need to use HL but don't want to lose track of the address

it holds - CS. First, we put the contents of the workspace into DE.

You are familiar with CP, which allows you to check the number in A by theorizing about what would happen if you deducted a number from the one it holds. There is no such instruction for double registers. You actually have to do the sum using SBC (SuBtract with Carry) and the answer is stored printable codes run from 32 (space) to in HL. SBC does an accurate sum, (normally DELETE, but (c) to because it takes into account the carry flag, and therefore compensates if there had been an overflow from a calculation. The matching number in A, the carry flag will be instruction, ADC (ADd with Carry) will flag. If the last sum had given a it stays as LSF. If EOS is reached in result outside the register range, ADC CS first, when the bytes have been the used with A or HL.

We PUSH HL before, and POP HL after, SBC because the result of calculation corrupts HL.

string to check. If they are the same, address it holds against CS.

```
BYTES
        LD HL, (CS)
        LD DE, (LSF)
BYTECHK LD A, (DE)
        CP EOS
        JR Z.GETNS
        LD A; (HL)
        CP EOS
         JR Z,CSLSF
        LD A, (DE)
        LD B, (HL)
        CP B
         JR NZ, COMP
         INC HL
        INC DE
        JR BYTECHK
COMP
        LD A, (DE)
        CP B
        JR C, GETNS
CSLSF
        LD HL, (CS)
        LD (LSF),HL
GETNS
        LD HL, (NS)
        LD (CS), HL
        JR CHKCS
```

The flags are used when the individual characters of CS and LSF are compared to see which is the lowest. HL holds the byte from CS and DE the one from LSF, and the check continues as long as the bytes in the two strings are the same. The first check is whether the LSF byte is EOS. If not, we check the CS byte against EOS. If EOS is met in the LSF first,

and SBC will give an accurate result same so far, it must be shorter than for the present calculation whereas LSF, so CS becomes the new LSF. If ADD and SUB might not. SUB can only be neither is EOS, the bytes are compared used with A, ADC, ADD and SBC can be by loading them into A and B and using CP B. If they are the same, JR NZ COMP will not jump and we use INC HL and INC DE to fetch the next pair and jump its back.

Ιţ two different bytes SBC is used to check whether CS encountered, LSF stays as LSF if it matches the address in a workspace. If has the lower one. If CS has the lower it does, CS has already been listed byte, the old LSF address is discarded and we can jump forward to get another and CS becomes LSF. It is by checking the carry flag in COMP that we decide SBC HL, DE will leave HL holding 0 and which byte is higher. JR C GETNS will the zero flag set, so JR Z will jump jump past the routine which changes forward. If they were different, INC LSF if the CS byte is higher, but if BC will point to the next workspace there is a new LSF its address is address and we jump back to check the stored in the variables. NS is made CS and we jump back to the start of the main loop to check it.

```
NEWLOW LD DE, (LSF)
        LD HL, (FWS)
        LD (HL), E
         INC HL
        LD (HL), D
         INC HL
        LD (FWS), HL
```

The program jumps to NEWLOW at the end of each pass, and LSF, the lowest unlisted string found in that pass, is stored in the next free workspace. LSF is loaded into DE and FWS into HL. INC HL is used between the two bytes - the LSB is loaded into the first workspace byte and the MSB into the next. Another INC HL gives us the next free workspace, and this is stored as FWS.

```
LD HL, FILE
STRCHK
       LD A, (HL)
        CP EOF
        JR Z, ALLDONE
        LD BC, WORKSP
FREEWS
        PUSH BC
        LD A, (BC)
        CP 0
        POP BC
        JR NZ, CHKTHIS
        PUSH BC
        INC BC
        LD A, (BC)
```

POP BC JR Z, NEWLSF CHKTHIS PUSH HL LD A, (BC) LD E, A INC BC LD A, (BC) LD D.A SBC HL, DE POP HL JR Z, NEWSTR INC BC JR FREEWS NEWSTR CALL NEXTSTR INC HL JR STRCHK NEWLSF LD (LSF), HL CALL NEXTSTR INC HL LD (CS), HL JP CHKCS

Now we return to the start of the file, to look for an unlisted string to use as LSF for the next pass. The first byte of each string is tested to see if it is EOF. If so, we have arrived at the end of the file without finding an unlisted string, so the sort is finished and we jump to the exit routine.

If it is not EOF, checks, very like ones we have done before, proceed. We fetch a workspace address and check whether it is empty. If so, we have checked all the workspaces and the string we are checking is unlisted and will do for LSF for this pass. If there is an address in the workspace, we check our string against it. If they are the same, it is listed and we need to get another. If they are different we go back and check another workspace. When an unlisted string is becomes LSF, the one it following becomes CS and we jump back to the start of the checking loop.

ALLDONE PUSH HL
POP BC
LD HL,(FWS)
LD (HL),C
INC HL
LD (HL),B
RET
END EQU \$
LENGTH EQU END-LSF

We jump here to the final exit routine, with HL holding the address of EOF, when the whole list has been sorted. EOF's address is put into the next free workspace, and we exit to BASIC. Finally, we add END and LENGTH labels which will allow us to find the size of the code block from the symbol table after assembly.

When you have assembled this routine and saved the object code, use CLEAR 26615 and LOAD the code to 26616. LOAD the code for the file you made with the BASIC to 28156. LET A=USR 27891 will make the list of addresses in ASCII order in the workspace.

Next month I will complete this simple file program with a routine to print the file to screen or printer, either sorted or in the order in which you entered them. But why not try writing your own printing routine? You already know all the commands you will need.



TEACHERS PET SOFTWARE 175 Craigton Road, ABERDEEN, Scotland, AB1 7UA.

Teachers Pet Software have a great selection of Spectrum educational programs for use in schools or in the home.

There are now a number of these programs converted to use some of the advanced capabilities of the SAM.

Our very popular CLIP ART programs have been added to as well. We now have some 15 discs crammed with art suitable for use in Desk Top Publishing or Art Programs.

#### Why not write for an Order Form?

If you mention FORMAT when you place an order, we will be delighted to offer you one FREE program of your choice for every three purchased.



By: - Jenny Bundock.

Now we are well into the winter months and what with Christmas just Membership Drive, which will be run on around the corner I have decided to appeal once again to all you readers as its nearly the season of good will and all that. We had very good results from our Summer Membership Drive (after a little bit of geeing up by me in the July issue of FORMAT), and because of that I'm going to spur you more copies. I have also left a little on into a Winter Membership Drive, with charity once again being the main beneficiary and maybe one or two lucky members getting something as well.

remember in the May issue of FORMAT we announced that we would open a special account, and for every new member that at the end of September the decided to give a prize to everyone entire content of the account would go who introduces five or more members, I select at random, from all the members who introduced someone, a winner who would be able to nominate his or her favorite charity. In addition, the winner would receive a LIFETIME subscription to INDUG and FORMAT. Well I'm pleased, indeed I'm proud, to given under Bob's Christmas Present announce the lucky winner is..... Mr Frederick R.Hamilton, 329 North Road, Atherton, Manchester, M29 ORF. Frederick, who is known as Bob to his friends, has been contacted and the charity he has nominated is the 'NEWHEART, NEWSTART FUND' which is based Wythenshawe Hospital, at Southmoor Road, Manchester. They have been sent a cheque for £126.34 which the total was interest that built up.

all at FORMAT and I hope that William for Spectrum and SAM users who want to Yates of Chorley who you introduced will get as much pleasure in being a up to you to spread the word. Don't member as you say you have over the forget the more INDUG grows the more last couple of years.

Right then, straight into the Winter a similar basis to the summer one. Again you introduce more new members by getting them to fill subscription form opposite and send it to us along with the appropriate fee. You can photocopy the form as many times as you like or contact me for space where you can write in the charity you would like to benefit. Unlike the summer drive we allowing you all to vote for the charity who will get the money so But what of the Summer Membership everyone has a say in where the money Drive I hear you say. Well, if you goes. Again, we will put a fl in a special account for every new member introduced, and the charity that has been nominated by the most people will introduced £1 would be invested so be the one to benefit. I have also a nominated charity. We would will tell you more at a later date.

> The Winter Membership Drive has already kicked off as a few late stragglers from the summer drive have been carried forward. We will also be including in the drive any memberships scheme (see this months editorial) so come on readers - lets see some action on your part.

Thank you very much to all of you who participated in the Summer Membership Drive, I'm sorry couldn't make everyone a winner. I'm sure the Winter Drive will be even better. Remember you can use all the amount including ideas I gave you in the July issue (Vol 4 No 11) of FORMAT to get to know other Spectrum and SAM owners. As So CONGRATULATIONS to you Bob! from FORMAT is the only monthly magazine get the most from their machine it is everyone will benefit.

### SUBSCRIPTION FORM

To become a full member of INDUG, the world's largest Spectrum and SAM Coupé User Group, simply fill in this form and return it, together with your payment, to:-

INDUG (Subscriptions), Format Publications, 34, Bourton Road, Gloucester, GL4 OLE, England.

Annual	Subscription	Rates	are	as	follows:-
--------	--------------	-------	-----	----	-----------

U.K. incl Chan	nel Islands etc	£12.00
Overseas (Surf	ace Mail)	£16.00
	(Air Mail)	£25.00

Payment (in STERLING please) may be made by Cheque - drawn on a UK bank, Postal Order, Euro-Cheque, or by Cash. Please make cheques payable to FORMAT Publications. Please staple (or pin) your payment to this form.

Your subscription to INDUG gives you added benefits including a FREE telephone HOTLINE service for your computer problems, Special Discounts from many advertisers, and your FREE monthly copy of FORMAT. Your first mailing will contain full details of all our services, please allow 28 days for the dispatch.

Pleas	se accept my	first years s	subscription	to INDUG.		
Foren	name		Surname	·		·
Addre	ess					
	· <u></u>	منه میں چہر ہے ۔				
PLEASE include your POSTCODE.  I own a Spectrum [] SAM Coupé [] (please tick)					STCODE.	
INTRO	DUCED BY		Members	ship Numbe	er:	
Nomin	ated Charit	:y:				
FOR OF	FICE USE	W				1991:2
R:	sc:	AC:	v:	EX:	MN:	

Please do not enclose correspondence with this form.

## OUTWRITE

### A NEW WORD PROCESSOR FOR SAM

Reviewed By:- John Wase.

specially for SAM has been a long time coming. Indeed, this was the principal moan from most: "A computer without a word processor - what good is that?"

Most people have used a Spectrum word processor running under one of the commercial emulators. Others have the SAM versions purchased Tasword 2 or PCG's Wordmaster. However these are just Spectrum code slightly modified to work on SAM. Tasword 2 is sluggish, with a text file limited to 5 A4 pages with no auto numbering or page printing, with primitive editing facilities, limited printer control (16 control codes only, each of no decimals) with an than appalling problem of additional keyscanning. Again, the PGC program is merely a tweaked Spectrum version and suffers from several problems: it has a quirky and inconsistent menu layout which means that beginners find it three decimals, which rules out many printer options, and the on-screen character set is the same 4-pixel wide set used on the Spectrum and is the vilest and most difficult to read of all these curious character sets.

It is therefore pleasant to be able to report that there is a new word processor written for SAM that seems to be reasonably serviceable. This is "Outwrite!", written by Bob Wilkinson and marketed by Chezron Software. It a pleasant on-screen typeface which is relatively easy to read, particularly as one can alter the colours from the main menu and save the customised program. The cursor moves quite quickly enough for me, and the program is quite robust and can actually stand typing at quite a speed. However, once the screen is full of text, it still scrolls the inconsistent in its use of commands -

A respectable word processor written whole screen slower than I would like, although it's quicker than, say, "The Last Word".

shouldn't Indeed, one miracles, and there are none yet here. There are only 64 characters a line no chance of more, and no (with margins to cut things down), and the format is such that lines don't end with a CHR\$ 13; but merely carry on to the next, Tasword 2 fashion. It says "Insert", but there's no real insert mode. All "Insert" does is to add a line when you get to the end of the last. So, if you've a mistake to correct, say adding an omitted letter, symbol and cursor down allow you to split a line, whilst F9 lets you split a word. Note that the split line adds a complete 64 character blank line, so that if you are splitting a line between, say, "too" and "small", the "small", and everything following, goes down on the line below, to a particularly difficult, embedded position in the text file immediately printer control is limited to only below where it was previously. In Tasword, for instance it would have gone to the start of the next line. Justify is quick, and doesn't mind split lines, so beware, Tasword will merely tolerate an indent, "Outwrite!" needs a blank line left between each paragraph and the next or you'll reform all 25 pages.....

> Compared with Tasword 2, there's a bit more room for text in "Outwrite!", which holds 761 lines of text (I counted them). Actually, that's not really that much - rather more than twice Tasword 2 - around 12 pages of A4. So it looks as though Wilkinson's confined the processor to addressing just 64K and avoided any bank-switching - a pity if you've got a 1.5 megabyte SAM as this one is.

The overall setup is pretty the main menu contains several quite minor facilities, whilst the rest of the facilities are arrived at direct from the keyboard. For example, you print by pressing "Edit" and "p", but have to go to the main menu to change disc drive. Odd; I would have expected more menus. There are no margins available. but there is (thank good heavens), a word count and on-screen help pages (accessed by F0 and inverse, respectively - usually the other way round).

The save also verifies your text, and is mercifully quick. Except if (as I do), you save in duplicate, there is no way of avoiding going all the way back to the text again, then back to saving. And you can't erase files from the "save" submenu - an irritating omission. The only way round this is to go back into Basic. However, the block markers allow you to save portions of text and merge them again, a useful feature. Against this, they don't allow block "move" or "erase", only a single "copy", after which you've got to go back and erase the original paragraph line by line. Block copy is pretty quick though, (though I did lose a line of text during one operation). somewhere Again, eminently usable, but room for additions.

Printing, too, has some irritating The author is clearly blessed with an old fashioned 9-pin tractor feed printer, and is not used to new-fangled gadgets. I tried it with my Epson LQ400 equipped with my bargain sheet-feeder. This worked fine - up to a point. It would have been nice to have been able to add page numbers. More seriously, copy to publishers is always submitted double-spaced, and I find it wholly have try unacceptable to to disembowelling the printer to look for DIP switches - in any case, it suits all my other machines and software as facility should it is. Thís provided for in the software. There should be the facility to form-feed after each page - I could only get the thing to work by filling the pages up.

there, mulishly, asking me if I want another copy - I told it that I would perhaps let it do another after it had told the sheet feeder to do a form-feed, so that the next page was ready, but it took no notice. You should be able to set the program to match your printer - not the other way round. Oh, and after the save, the cursor has mysteriously been shifted to the beginning of the file. So for corrections on page six - sort through the lines again, Fred.

Control codes are added in an odd sort of way and seem to be changed only with difficulty. They are set out for use with minority machines and are poked into an area. There was not enough care taken in writing this part of the program - modern printers often need a lot of control codes, laser printers strings of up to 20 decimals are used to alter things like fonts. The area should be larger, be set out so that users can readily alter things and have as default some standard machine like the Epson FX80, the IBM standard, the Qume or the Hewlett Packard for lasers. In this way, the user could modify it easily. As it stands, it's usable but clumsy. The author has made the mistake of incorporating a space code (32) in many of the codes, instead of letting the machine sort things out. until the control code starts line..... Or you need to write the formula for sulphuric acid.

A further frustration is that if "Outwrite!" thinks the printer's not connected, there's a message. This is superfluous, and could with advantage be omitted. A lot of the problems arise because the processor's not driving the printer through the "b" channel - this would enable you to use either the serial or parallel port, and (silly messages aside) allow you to print to other devices or even to a disc.

provided for in the software. There If this sounds as though I'm should be the facility to form-feed knocking this word-processor after each page - I could only get the unmercifully, well in some ways I am, thing to work by filling the pages up. it is still a long way from what many And I resent the fact that it sits will expect from a machine with SAM's

power, whilst in others, I'm not. I demand enough from my word-processor to write reasonably lengthy documents, paginated and containing formulae and typefaces, often variety of accessing Greek characters and with and superscripts subscripts as My requirements are necessary. therefore much more stringent than those of your average amateur. So whilst this review points up a lot of omissions, they probably won't affect you. And, after all, "Outwrite!" was initially written by an amateur merely as a simple text editor to allow people to write to "Outlet".

Now for the real, acid test. actually "Outwrite!" find usable. Unlike "Tasword 2" on SAM, I found myself using it very comfortably within about 25 seconds after I'd changed the screen to white letters on blue background (like Microsoft "Word", I guess) and saved off working copy to disc. Indeed, I felt myself very at home with it - so much so that I'm using it to write this review. And that's the test of a good wordprocessor. An additional real advantage of this one is that in concept it's very similar to "Tasword 2", and, similarly, is almost entirely driven from Basic, making it very easy to modify.

The program as it stands is good, stable, and I can't make it crash. decent author gets Once the а to improve file-length, a patch printer routines, and simple items like margins, it should be a piece of cake to look up old copies how page "ZX-Computing" to find numbering, headers and footers and multiple copies were added to Tasword 2 and act accordingly. The modest instruction book of 16 A5 dot matrix pages is easy to read and follow.

It needs more work but I am actually begining to feel happy with my SAM as a word processor. I look forward to future versions

OUTWRITE costs £12.00 from Chezron Software, 605 Loughborough Road, Birstall, Leicester LE4 4NJ.

#### \* \* SMALL ADS \*

Spectrum 48K, Very little used, still boxed with manual. TV and Cassette leads missing, issue 3b PCB. £30. Ferguson MA20 RGB interface to connect Spectrum to Ferguson TX TV/Monitor via DIN socket, £15. D.R.Morgan, 18, Mill Lane, Glenburn Road, Old Skelmersdale, Lancashire, WN8 8RH. Phone 0695-31163.

LOGO WANTED Has anyone got a copy of LOGO for the Spectrum or better still the SAM. I would be grateful for any information. Please ring Mike Wynn on 0246 822895.

FOR SALE ZX Spectrum 48K (rubber keyboard) + Interface 1 and Microdrive + Joystick Interface + 10 Microdrive Cartridges. Complete with manuals, leads, etc. Only £50. Phone Tim on Gloucester (0452) 26553 after 6pm.

SAM Coupé 256K, Twin Disc Drives, Printer Interface & Lead, Several Games and 8 Utility programs including TW2; Samtape; Address Manager; Money Manager and Disc Doctor, Technical Manual (2.3) £250 o.n.o. Dave Thurstan, 021 325 0248.

ALPHACOM 32 Spectrum printer outfit, boxed £35. Quendata (badged Welco) 9 pin printer, manual, boxed £75 o.n.o. Stonechip amplifier with load/save switch for Spectrum £5. DISCIPLE interface, boxed, manual, £35. Fuller keyboard £10. Contact Derek Burn on Chalfont St.Giles 5107.

### YOUR ADVERT Selling, Buying, Pen Friends, etc.

Any PRIVATE advert, up to 30 words (subject to acceptance), will be printed FREE in the next available issue. Any software sold must be original, in working order and with full instructions. The publishers will not be held, in any way, responsible for adverts in this column. Trade advertisers contact the publisher for rates. PLEASE NOTE:— If your advert remains unpublished after two issues please send it in again.

# SD Software

### ランタスはははんらます イイリーノウラ トウト・ウケーラ

SPECMAKER. The simplest Spectrum emulator for your SAM. 1000s of 48K programs work without the need for any conversion. Most other programs need only minor changes. All the extra SAM keys work in Spectrum mode. Uses SAM's parallel printer port and up to 360K of SAM memory as a RAMDISK. PLUS D and all OPUS disks\* can be loaded into SPECMAKER and saved to SAM disk. Can now convert files between Messenger & SPECMAKER format and so save on valuable disk space. Supplied on 3.5" disk \*Mester Dos & Mester basic required for single density OPUS

UNIDOS Version 2 of the incredible new DOS from Steve Warr for the PLUS D and DISCIPLE. Same DOS file for both systems. Random files. Sub directories. Hundreds of files on one disk. Hidden files. Protected files. Copy any file of any length without resetting. Incredibly versatile screen dump routines. Error trapping. Many more features. Compatable with all Spectrums\*. Over 20 programs now included on the disk. State if ROM for PLUS D or DISCIPLE, disk size and number of tracks required when ordering. (PLUS D, 3,5 inch BOT will be sent otherwise) \*+2A/+3 restricted to 48K mode.

PC-Suite. From the author of SPECMAKER S.D. Software brings you PC-SUITE. Now you can transfer your IBM data files by reading and writing IBM disks on your Sam. PC-Suite will let you format IBM disks on Sam. Write Sam basic programs on your PC.AT. Use PC-Suite to copy Sam data files to PC disk and print them on a high quality laser printer. Many more uses.

nb. Not a PC emulator.

PRICES	INDUG MEMBERS	NON MEMBERS	
UNIDOS		£25.95	
Createfile Manual	£ 5.50	£ 6.50	
Specmaker	£ 9.95	£12.95	
Specmaker Upgrade	£ 6.50	£ 8,00	
PC Suite	£19.95	£25.95	
IBU* /SAMIBU	£ 3.50	£ 4.90	
DBU*	£ 4.00	£ 5.50	
File Convertor*	£ 4.50	£ 5.30	
Hackers Workbench*	£ 8.50	£ 9.90	
<b>≭</b> GDOS programs still available <b>≭</b> .			
POSTAGE £0.50	DO NOT FORGET Y	OUR INDUG	
(£1,20 OUTSIDE UK)	MEMBERSHIP NUMBER		
S D Software, 70 Rainhall Road, Barnoldswick, Lancashire, England, BBO GAB.			

# MACHINE CODE SUBROUTINES.

By: - Bill Nicholls.

I made the mistake a few months ago of sending Bob Brenchley a number of machine code subroutines I thought some of you might be interested in. The mistake was in hinting that this could form the start of a regular spot in FORMAT, with readers providing other useful Z80 routines. Little did make your machine code relocatable so I expect that Bob would land me with the job of organizing just such a column - still I bowed to the pressure he laid on, so here is the first one.

I trust readers will not leave me to fill future columns on my own. Contributions to Z80 SUBS are expected - nay DEMANDED - from readers. Send them to me at FORMAT's usual address. Keep them short, give lots of comments, include an ascii file (I don't have every assembler but I can cope with anything sent in ascii form) and make sure you include a printed Relative Call. copy.

O.K. down to business. My first offering this month is a simple routine to compare two strings in memory.

COMP2STR LD A. (DE) ; get char from test string INC DE ;and increment pointer. CPI :test against other string RET NZ ; returen if not a match. JP PE, COMP2STR ; loop while BC not zero RET

Enter with DE holding address of the first string, HL holding the address of the other string and BC holding their length.

If the strings match then a return is made with the Z flag set. It is also interesting to note that if (DE)>(HL) then both the S and Z flag are reset. If (DE)<(HL) the Z is reset and the S flag is set.

This routine has a lot of uses but

the strings need to be the same length. Remember that the comparison is on the ascii value of the character, therefore "this" is greater than "THAT" - think about it...

Now there are times that you want to you can load it anywhere in memory. This has always meant using jump relative (JR) instructions to get around as JP and CALL both require a two byte absolute address. Many in the past have written routines that modify putting the correct themselves, addresses in at the time the routine loads - Hisoft's Devpac relocates its code in this way depending on the address you want it to load to. However, if you have twenty-seven bytes you can spare in a fixed part of memory then you can implement a

RCALL is the routine that does the job. Let's say the routine is stored in the Spectrums printer buffer starting at 23296, the following instructions will call the routine:-

> CALL RCALL DEFB nn

The nn is calculated in the same way the displacement for a as instruction. The RCALLed routine will return to the byte after the DEFB nn.

```
PUSH HL ; save registers
RCALL
        PUSH DE ;
        PUSH AF :
        ADD HL, SP ; HL now points to RET address
        LD E,(HL);
        INC HL
        LD D. (HL) : DE now holds RET address
       INC DE ;add 1 to it
       LD (BL),D;
       DEC HL
       LD (HL),E ;and put it back on stack
```

EX DE, HL ; and the HL register DEC HL ; point to displacement LD A, (HL) ; get displacement LD E.A ;store in E register ;rotate sign bit into carry flag SBC A, A ; A=11111111 if carry 00000000 if NC LD D.A :store in D INC HL ;point to next instruction ADD HL, DE ; then add displacement POP DE ;restore registers EX (SP), HL; unstack HL and stack call address :CALL routine

address (following the DEFB). It would YOU). be possible to alter the routine to

allow a two byte displacement - I will publish your ideas on that if you send them in.

Right, I fink I dun enuff four dis mumff, it is now up to you. If you like Z80-SUBS then I welcome any fan mail, if you don't like the column then send contributions to the Bill Nichols retirement fund and I just might leave you in peace.

Meanwhile thank you for reading and thanks in advance for all the lovely The routine works by putting the Z80 subroutines you are going to be calculated address you are calling on sending in during the next month (you the stack after the adjusted return are going to send some in - AREN'T

T.A.F.N.

### VTX5000 MODEMS - GET ON LINE

Spectrum/+ £15, +2A/+3 £20, 128K/+2 ring for details (add £3 per unit for overseas delivery)

### THE FIXIT £9.50

Lets 48k addons run on your +2A/+3 (add £1 for overseas)

ALSO AVAILABLE: - +3 Tape leads £3.50, Keyboard Membranes - 48K Rubber £4.50 Spec+/128K £7.50

#### SAMPLIFIER £20 \*NFW\* \*NEW\*

Self contained stereo amp which is powered from SAM. Plugs into lightpen port. Stereo 3.5mm socket will drive headphones or speakers. Speakers available for £5 pair. (For overseas delivery please add £1 for amp, £2 for amp and speakers)

B.G. SERVICES (Brian Gaff). 64, Roebuck Road, Chessington, Surrey, KT9 1JX. Tel 081 397 0763 Please allow 28 days for delivery

### SAM COUPÉ AND SPECTRUM **UTILITIES USEFUL &**

## "OUTLET"

GRAPHICS

### **INTERESTING HOMEGROWN SOFTWARE!!**

Monthly since 1987 - now on ALL of the popular SPECTRUM systems SPECIAL OFFER - First time buyers send only £2.50 for the latest issue on . . . . . .

PLUS 3 DISC, DISCIPLE/PLUS D, OPUS, MICRODRIVE, TAPE AND SAM DISK/TAPE

Chezron Software, 605 Loughborough Rd, Birstall, Leicester LE4 4NJ

## CHORDMASTER

### GUIDES YOUR FINGERS ON THE FRETS

By: - Jeff Rogers.

the rest of music notation, archaic origins, and has evolved over included a control to flip between many centuries to its present day either view. Keys Z and X let you scan state. The result is a system that, up and down the neck to see different although reasonably consistent, is frets. The neck display is held in an cluttered, widely misinterpreted and array (G\$) using one character string little logical basis and so only used for frets and thick/thin strings. learnable by experience.

However, like the English language and many computer languages - at least it has the advantage of having settled down into an established standard, agreed on by (almost) all. This program boils chord structure for quitarists down into a very easy to use expert system.

It accepts any chord name typed in simply as read from sheet music, and takes into account all recognised variants by which chords are known but if you type in rubbish don't blame me for the results! Unlike chord books or simple chord programs, which store few standard chord CHORDMASTER scratch builds each chord you ask it.

This makes it extremely flexible and able to work out virtually any chord, or yet to be fashionable, in any key, at my fret position, and also for any tuning of any stringed instrument; a total of many thousands of chords. Although it works from theory it also weeds out what experience tells me are impractical combinations of notes e.g., an eleventh chord technically includes a third as well as a fourth, but the third is omitted in practice.

display of the guitar neck, showing common ways of playing chords. finger positions as you would see them if playing your guitar in front of a mirror. Some people prefer the more see which you prefer - you've nothing

The chord symbol system, along with conventional, if illogical, view with has treble strings uppermost, so I have full of conventions, i.e. rules having per guitar 'string'. Several UDG's are

> For beginners, a simplifier can be selected which shows chords as small, easy-to-grasp shapes to play.

For more advanced players the simplifier can be switched off so that a greater length of the fretboard cam be seen at one time. This mode shows not only all the notes usable for a given chord but also their scale relationships e.g. root, third, ninth, etc, which is useful for learning about harmony and the anatomy of chords, or as an aid to composing solo runs - or bass guitar runs - to fit in with a given chord sequence.

As far as fingering the chords is concerned, an obvious shape will usually suggest itself. The more complex types of chords however can have several alternative ways of being played. There may even be two notes of any type, whether old, contemporary indicated on the same string within a few frets of each other and they obviously can't both be played, even though they are all legitimate notes for that chord.

So, to help sort out which to choose I have made 'top priority' notes appear in capitals, with less important or optional notes in lower letter. Although 'standard' chord shapes can be seen, Eventually you are given a simple the program can also produce less

Don't be conservative, try them all,

to lose but your fingernails - and test as many parts of the search remember that each inversion may be what's needed to suit particular piece of music rather than the others.

Also, carefully chosen parts of a chord (residues) can sound just as strong as a huge six-string-five-fret--wrist-wrecker, especially when playing in combination with other instruments - or a good echo-chorus unit!

There now follows a potted chord theory. A chord symbol, such as E, means the basic chord third and fifth steps of the rising major scale of (in this case) E - and their octaves. Minor, sus 4, augmented and flattened fifth chords are formed by altering raising or lowering - the third or the fifth.

Added notes can then include the sixth, various sevenths, ninths, and so on, in any combination. The added music, a small 'b' is used. If you notes generally sound better if confined to the strings, so the program indicates this put capitals or spaces when typing in automatically. In fact, if a seventh a chord, these will be inserted later or other added note is required as a by the program itself where needed for bass note than it can be written not clarity e.g. Type in abbbbass and see as a seventh but as 'chord over bass how the four b's get sorted out into note' e.g. D/C, and this notation is Ab Bb Bass. allowed for in the program.

It became more common as the main choose jazz or added, the some contemporary chords, e.g. If the and its root - but still as exactly the dominant write and quick to understand (like a the fourth and theorectically good computer language should be!).

If typing errors are made when entering games programs then something obvious will usually happen - or at least fail to happen - but with a utility/educational program, such as this one, errors may give you an apparently working program but one that spouts a load of misleading rubbish. I made up the (rather unlikely) 'test chord' in line 4080 to

algorithm as possible.

If you do not get exactly what's shown in Fig.1 then there is an error somewhere. When a Run gives the correct result you can erase line 4080, then make final copies using SAVE d1"C-MASTER" LINE 1.

User-definable characters - to be entered in Graphics mode are highlighted in the listing like this: {GA} means type A in graphics mode. {4\*GS8} means type graphic SHIFT 8 4 times.

It is most important to notice where capital or small letters are used in the listing, because this is used as a note-priority marker. For this reason check all lines in the search loops even more carefully than usual.

In use, the sharp sign (#) can be found on key 3. For flats, as on all come across a natural sign then type higher-pitched maj instead. It is not necessary to

For 9th chords you are prompted to system failed to conveniently describe includes a seventh, the latter doesn't sounds more contemporary. Any chord A/D had to be named with D as chord + 7 means augmented fifth and seventh, not a sharpened same notes - it would be called D maj seventh. A 13th chord includes the 7/9/no 3rd. The newer notation is more sixth and seventh, usually an octave descriptively accurate, yet short to apart, sometimes the ninth, optionally root, third and fifth.

> Ιf the program ĺS typed in error-free (!) then at least 99.9 per cent of chords typed-in off sheet music will be worked out correctly. Don't believe those who tell you "that's not how I play" whatever, many guitarists have their own somewhat loose idea of chord names.

Even sheet music is not infallible

and can contain chord shapes or names that are unsuitable or just plain wrong e.g. G eleventh (G11) is used sometimes to mean F/G but sometimes to indicate G7 sus 4.

Structure-wise (horribobble word) the program flows straight through from line 10 to 900. The main variables to try and follow are A\$, C\$, P and X\$. Both searches through the inputted chord name (C\$) use a pointer (P) to keep track of everything. P is incremented for example to accommodate "sharps and flats" in the routine at 1000. Allowed notes for the chord in question are built up in A\$ - for the three treble strings - and in B\$ - for the three bass strings. B\$ gets started off containing a major triad in line 60.

The filling of the actual guitar-strings array (G\$) is all done in line 660 as follows: For each guitar-string/fret position (S,F) the fixed reference array N is sliced to find the note-value at that S,F. The resulting number - range 1 to 12 - is used to slice out a character from A/B - allowed notes data - which is then put in G\$ at the current string/fret.

This character could be a symbol or just a bit of guitar string - to fill the gap - depending on whether the note was an allowed one for the current chord or not.

Since the Spectrum BEEP is monophonic - not to mention barely audible - the only way to give at least an impression of a chord is to play the notes of the chord rapidly in succession. This is done by storing the notes of the chord into a play array, P - sounds better through a proper amp.

Note that throughout this program I use 1 to represent C, 2 for C sharp, 3 for D and so on. The Spectrum's Beep uses the same system but one lower (0=C) hence the need for 'n-1' in line 580.

I have not been able to try the program on a SAM as I can't afford one

until after Christmas. Still I'm sure some SAM user out there will soon come up with corrections if they are needed and I expect a few improvements as well to the display.

Right, here is the CHORDMASTER program, I hope readers find it useful.

- 1 REM \*\*\* CHORDMASTER \*\*\*
- 2 REM By: J.D.ROGERS.
- 3 REM FORMAT NOVEMBER 1991.
- 5 GOTO 2000
- 10 REM \*\*\* NEW CHORD \*\*\*
- 15 BORDER 0: PAPER 0: INK 7: CLS : P RINT H\$;#0; FLASH 1; "Press any ke y"
- 20 BRIGHT 1: INK RND\*8: LET X=INT (R
  ND\*5)\*7: LET Y=1+INT (RND\*5)\*4: P
  RINT AT Y,X;"{GG}{GH}{GI}{GJ}";AT
  Y+1,X;"{GK}{GL}"
- 30 IF INKEYS="" THEN GOTO 20
- 40 BORDER 1
- 50 POKE 23617,253: POKE 23609,22: PO KE 23658,0
- 60 INPUT ( FLASH 1; PAPER RND\*7; INK 9); Please enter chord requir ed "; LINE C\$
- 70 LET C\$="..."+C\$+"....."
- 80 LET P=4: GOSUB 1000: LET ROOT=V: IF ROOT=0 THEN GOTO 10
- 90 LET B\$="R...3..5....": LET BASS=0
- 100 REM \*\*\* FIRST SEARCH \*\*\*
- 105 FOR P=5 TO LEN C\$-7: LET P\$=C\$(P) : LET X\$=C\$(P TO P+1)
- 110 IF XS="11" THEN LET B\$="r.9..4.f. .7."
- 120 IF X\$="13" THEN LET B\$="r.n.3..5. 67."
- 130 IF X\$="-5" OR X\$="b5" OR X\$="5b" THEN LET B\$(7 TO 8)="5."
- 140 IF X\$="di" OR (P\$="o" AND C\$(P-1) <"j") THEN LET B\$="R..3..5..7.."
- 150 LET X\$=C\$(P TO P+2)
- 160 IF X\$="aug" OR P\$="+" OR X\$( TO 2)="#5" OR X\$( TO 2)="5#" THEN LET B\$(8 TO 9)=".5"
- 170 IF X\$="no3" THEN LET B\$(4 TO 5)="
- 180 IF X\$="no5" THEN LET B\$(7 TO 8)="
- 190 IF C\$(P+1 TO P+3)="ass" THEN LET C\$(P)="B": LET P=P-1-(C\$(P-2)>="a " AND C\$(P-2)<="g"): GOSUB 1000: LET BASS=V: LET P=P+4
- 200 NEXT P
- 210 LET A\$=B\$: IF B\$(5)="3" THEN LET

- B\$(5)="t"
- 220 REM \*\*\* SECOND SEARCH \*\*\*
- 230 FOR P=5 TO LEN C\$-7: LET X\$=C\$(P TO ): LET P\$=C\$(P)
- 240 IF P\$="/" THEN IF X\$(2)>="a" AND X\$(3)<>"d" AND X\$(2)<="g" THEN LE T P=P+1: GOSUB 1000: LET BASS=V
- 250 IF P\$="m" AND X\$( TO 3)<>"maj" TH EN LET B\$(4 TO 5)="t.": LET A\$(4 TO 5)="3."
- 260 IF P\$="6" OR X\$( TO 2)="13" THEN LET B\$(10)="s": LET A\$(10)="6": I F A\$(8)="5" THEN LET A\$(8)="f"
- 270 IF P\$="7" THEN IF A\$(12)<>"7" AND A\$(10)<>"7" THEN LET A\$(11)="7": LET A\$(1)="r": LET B\$(11)="s"
- 280 IF X\$( TO 3)="sus" OR P\$="4" THEN LET A\$(5 TO 6)=".4": LET B\$(5 TO 6)=".u"
- 290 IF  $\hat{X}$ \$( TO 3)="-10" THEN LET A\$(4)
- 300 IF X\$( TO 4)="maj7" OR X\$( TO 4)=
  "maj9" THEN LET A\$(12)="7": LET A
  \$(1)="r": LET B\$(12)="s"
- 305 IF X\$( TO 2)="11" THEN LET B\$(1)=
  "R": LET B\$(3)="n"
- 310 REM \*\*\* NINTHS \*\*\*
- 320 IF P\$<>"9" THEN GOTO 390
- 325 LET X\$=C\$(P-1): LET N=(X\$="#")-(X \$="b" OR X\$="-"): IF N THEN LET A \$(3+N)="9": LET A\$(3)=".": LET B\$ (3)=".": GOTO 390
- 330 LET A\$(3)="9": LET B\$(3)="n": LET A\$(1)="r": IF A\$(5)="3" THEN LET A\$(5)="t"
- 340 IF P>5+2\*SHF THEN GOTO 390
- 350 PRINT #0; FLASH 1; "Jazz or added ninth?"
- 360 LET k\$=INKEY\$: BEEP RND/4,RND\*22
- 370 IF KS="" THEN GOTO 360
- 380 IF K\$="j" THEN LET A\$(11)="7": LE T B\$(11)="s": IF B\$(5)="t" THEN L ET B\$(5)="3"
- 390 NEXT P
- 395 INPUT ,: PRINT #0; AT 0,0; FLASH 1 ;" WORKING OUT "; C\$
- 400 REM \*\*\* ADJUSTMENTS \*\*\*
- 410 IF a\$(10 TO 11)="67" THEN LET a\$(
  10 TO 11)="6s": LET B\$(10 TO 11)=
  "s7": LET B\$(1)="r"
- 415 FOR N=3 TO 4: IF A\$(N TO N+1)="93
  " THEN LET A\$(N TO N+1)="9t": LET
  B\$(N TO N+1)="n3"
- 420 NEXT N
- 430 LET A\$=A\$(14-ROOT TO )+A\$
- 440 LET B\$=B\$(14-ROOT TO )+B\$
- 450 IF BASS THEN LET ROOT=BASS: FOR N =BASS-2 TO BASS+2: LET P=N+12\*((N

- <1)-(N>12)): LET B\$(P)=("{GN}" AN D B\$(P)<>".")+B\$(P): NEXT N: LET B\$(BASS)="B"
- 460 LET I\$="{12GD}": LET J\$="{12GA}"
- 480 FOR N=1 TO LEN A\$
- 490 IF A\$(N)="." THEN LET A\$(N)="{GD}
  ": GOTO 510
- 500 LET I\$(N)="{GM}{GN}"(1+(A\$(N)>="a
  "))
- 510 IF B\$(N)="." THEN LET B\$(N)="{GA" ": GOTO 530
- 520 LET  $J$(N)="\{GM\}\{GN\}"(1+(B$(N)>="a"))\}$
- 530 NEXT N
- 540 LET J\$(ROOT)="{GS8}"
- 550 REM \*\*\* FILL PLAY ARRAY \*\*\*
- 560 DIM P(48): LET PA=1: LET P(1)=ROO T-13: LET S\$=B\$+A\$
- 570 FOR N=1 TO LEN S\$: IF CODE S\$(N)<
  128 THEN LET PA=PA+1: LET P(PA)=N
  -1
- 580 NEXT N
- 600 REM \*\*\* FILL GUITAR STRINGS \*\*\*
- 610 FOR S=1 TO 6: LET G\$(S)=(U\$ AND S <4)+V\$: LET G\$(S+6)=G\$(S): IF S>3
  THEN LET B\$=A\$: LET J\$=I\$
- 620 BEEP .01,42+S
- 630 FOR F=1 TO 19: LET G\$(S,F\*4)=B\$(N (S,F)): LET G\$(S+6,F\*4)=J\$(N(S,F)): NEXT F
- 640 IF G\$(\$,4)<>G\$(\$,5) THEN LET G\$(\$ +6,2)="o"
- 650 NEXT S
- 700 REM \*\*\* PRINT OUT \*\*\*
- 710 BORDER VAL "7775017310"(1+COL): I NK 9: PAPER 7\*(COL=2\*INT (COL/2)) : BRIGHT COL=6 OR COL=7
- 720 CLS : PRINT INVERSE 1;"
  CHORDMASTER",,,
- 730 PRINT "P=Play. N=New chord"'"Z/ X=Scan down/up frets"'"V=Alter vi ew. 0-9=Colours."'"S=Simplifier S teps. T=Re-tune"
- 740 PRINT ,, "This is "; INK VAL "1646 263624"(1+col); c\$; AT 21,1; "FRET:"; #0; "Gtr Tuning "; T\$
- 750 PAPER COL
- 760 IF SIMP<>2 THEN GOTO 800
- 770 DIM Q\$(384): PRINT AT 8,0;Q\$
- 780 PRINT AT 9,21;"{GS8} and {GM}";TA
  B 20;"main finger";TAB 20;"positi
  ons";TAB 21;"({GS8}=Root)";AT 14,
  19;"{GN} Play if no";TAB 20;"alte
  rnative";AT 17,19;"Do not play";T
  AB 19;"open strings";TAB 19;"unle
  ss=o"
- 800 PRINT AT 8,0;"{32\*G3}";AT 20,0;"{
  32\*GS3}"

```
810 LET X=6 AND SIMP: LET A=FR+31-(14
     AND SIMP=2)
820 PRINT PAPER 8; AT 21,6;"
                                  ": F
    LASH 1; AT 21,6; (FR+2)/4
830 PRINT AT 8,0
840 FOR S=1 TO 5: IF VIEW THEN FOR S=
    6 TO 2 STEP -1
850 PRINT G$(S+X,FR TO A): PRINT E$(F
    R TO A): NEXT S
870 PRINT G$(S+X,FR TO A)
890 REM *** USER CONTROLS ***
900 IF PLAY THEN FOR N=1 TO PA: BEEP
     .02+SIMP/8,P(N): IF INKEY$="" THE
    N NEXT N: GOTO 900
910 LET K$=INKEY$: PRINT AT 0,10+(RND
    *10); INK RND*8; PAPER 9; OVER 1;
920 IF KS="" THEN GOTO 910
930 IF KS="p" THEN LET PLAY=NOT PLAY
940 IF K$>="0" AND K$<="9" THEN LET C
    OL=VAL K$: GOTO 700
950 IF K$="n" THEN GOTO 10
960 IF KS="c" THEN SAVE SCREENS
970 IF K$="v" THEN LET VIEW=NOT VIEW
980 IF K$="s" THEN LET SIMP=VAL "201"
     (1+SIMP): GOTO 750
990 LET FR=FR+(4 AND K$="x" AND FR<45
     -{4 \text{ AND } K$="z" \text{ AND } FR>4}
 991 IF K$<>"t" THEN GOTO 800
 992 REM *** OPTIONAL RETUNER ***
 993 CLS: PRINT ,, " Enter tuning requ
     ired for six strings, bass string
     first, using this exact form: e.g."
         :d:a:e:a:b:e:",,," (example
     is jdr's D6/9 tuning)",,, "OR: Ente
     r n to return to normal"
 994 INPUT LINE TS: CLS: IF LEN T$>1
     2 THEN GOTO 4020
 995 IF T$="n" THEN RUN
 996 GOTO 992
1000 REM *** NOTE TO NUMBER ***
1010 LET P$=C$(P): LET C$(P)=CHR$ (COD
     E P$-32)
1020 LET V=0
1030 FOR N=1 TO 7
1040 IF P$="cdefgab"(N) THEN LET V=VAL
      "01030506081012"(N*2-1 TO N*2)
1050 NEXT N
1060 LET SHF=(C$(P+1)="#")-(C$(P+1)="b
     ")
1070 IF SHF THEN LET V=V+SHF: LET P=P+
     2: LET CS=C$( TO P-1)+" "+C$(P TO
1080 RETURN
2000 REM *** SET UP ***
2020 LET F=0: LET S=0: DIM G$(12,78):
     DIM N(6,20): DIM A$(12): DIM B$(1
```

2): DIM J\$(12): LET FR=2: LET X\$=

```
"": LET COL=6: LET SIMP=0: CLS :
     LET VIEW=0: LET PLAY=0
2030 LET US="
               {3*GA}{GB}"
2040 LET V$="
               {3*GD}{GE}'
2050 LET E$="
                   {GS8}*
2060 FOR N=1 TO 20
2070 LET U$=U$+"{3*GA}{GC}"
2080 LET V$=V$+"{3*GD}{GF}"
2090 LET E$=E$+"
                   {G5}"
2100 NEXT N
2110 LET E$(52)=":"
2120 LET H$=" b
2130 LET H$=H$+H$: IF LEN H$<700 THEN
     GOTO 2130
2140 LET H$=H$( TO 704)
2150 IF LEN (A$+B$+J$+X$+G$(12)+U$+V$+
     E$+H$)<>1076 THEN PRINT "ERROR li
     nes 2000 to 2150",,JDR
3010 DATA 0,0,0,0,255,170,0,0,255,255,
     255, 126, 255, 170, 126, 255, 15, 15, 15,
     15, 255, 170, 15, 15, 0, 0, 0, 0, 255, 0, 0,
     0,255,255,255,126,255,126,255,255
     ,15,15,15,15,255,15,15,15
3020 DATA 0,3,63,29,13,13,253,127,56,2
     52,252,248,95,85,248,124,0,0,0,0,
     255,85,0,0,0,0,0,24,252,95,0,0,19
     ,96,64,48,8,48,192,128,252,48,0,0
     ,0,0,0,0: REM GUITAR
3030 DATA 24,60,110,235,215,118,60,24,
     0,0,16,84,255,84,16,0,74,46,68,97
     ,118,101,46,82,111,103,101,114,11
3040 FOR N=USR "A" TO USR "P": READ F:
      POKE N.F: LET S=S+F: NEXT N
3050 IF S+N<>76042 THEN PRINT "ERROR I
     N DATA", JDR
4000 REM *** TUNE UP NOTES ARRAY ***
4010 LET T$=":e;a:d:g:b:e:"
4020 LET C$=T$: LET P=2
4030 FOR S=1 TO 6: GOSUB 1000
4050 FOR F=1 TO 20: LET N(S,F)=V: LET
     V=(V AND V<12)+1: NEXT F: LET P=P
     +2: NEXT S
4080 PRINT AT 20.0; "test chord": LET C
     $="dmaj7/9/f#bass": LET SIMP=2: G
     OTO 70
4090 GOTO 10
                   CHOREMASTER
```

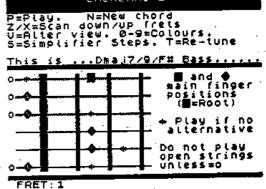


Fig.1

### THE HACK PACK £8.99

The ultimate hacking package created by a professional hacker. Six programs which enable you to hack or crack protection on games. Find infinite lives, disassemble code - the scope is limitless. Complete with special instruction booklet featuring expert hints'n'tips and example hacks.

20 CHARACTER SET FONTS - £4.49

Twenty original ready-to-use fonts for your programs.

SPEEDY LOAD/SAVE - £4.99.

Convert your programs to fast load like the professionals.

INTERRUPT SOUND EFFECTS - £3.99

Create amazing interrupt driven sound effects that run without stopping program execution.

PROGRAM PROTECTION TOOLKIT - £4.99

Expert routines and tips package to protect your programs from hackers. Developed over years...

DRUM BEAT MACHINE - £3.99

Add your own custom built drum rhythms to your programs.

GAMES AID - £3.99

Toolkit of routines and tips to help creating your own games.

POKES GALORE - £3.99

MESSAGE SCROLLER - £2.99

DOUBLE HEIGHT PRINT - £2.50

SPI DROID £2.99 LASERWAR - £2.99

Send two 22p stamps for full catalogue. Add 50p P+P unless ordering more than one program.

### SIGMASOFT

DEPT F11, 8 PINE DALE, RAINFORD, MERSEYSIDE, WALL 8DP.

### SOFTWARE FOR THE SAM COUPÉ

DISK COPIER, SOUND SAMPLER + SCREEN EXPANDER

£2.00

ROBOCOP 2 DEMO, 100 SCREENS DIGITISED FROM THE MOVIE

£1.60

3½" BLANK DISKS

4 FOR £2.40 10 FOR £5.50

UK POSTAGE AND PACKING FREE (OUTSIDE UK ADD 60p)

SEND CHEQUE/POSTAL ORDER TO:

JAMES BROWN 117 ONSLOW DRIVE GLASGOW G31 20A

### > FRED

How can something so cheap contain so many things?

GAMES, REVIEWS, SCREENSHOTS, INTERVIEWS, DEMOS, and LOTS MORE.

AND be so highly rated?

"Ridiculous value for money" - Bob Brenchley. "Unbeatable" - SCPDSA. "Professional..Excellant" - CRASH.

BUY IT NOW AND FIND OUT FOR YOURSELF.

Only £1 on SAM Coupé 3½ Disc.

Send Cheques/Postal Orders to:-COLIN MACDONALD, 40, Roundyhill, Monifieth, Dundee, Scotland, DD5 4RZ.

### **EORM-EEED**

At last, a complete index to Format magazines. Yes! With FORM-FEED you have the entire Format collection at your fingertips, and need never hunt through every issue to find the article you need.

FORM-FEED is the same size as Format, and is divided into two sections - one general index and a special SAM index.

FORM-FEED is available from Araboman Publishing, for only £3.50 (£4.50 for non-EC residents), and that covers p&pl Every issue up to last month's is covered. Don't miss out! ORDER NOW!

Send you cheques or P/Os, made payable to "Araboman Publishing", to:

ARABOMAN PUBLISHING 375, Whitton Avenue East, GREENFORD, Middlesex. UB6 CUT [Proprietor: D. Jones]

### NEV'S

### HELP PAGE

By:- Nev Young.

problem that has been with us since program being so old it doesn't know the DISCiPLE first appeared. N.Unitt has recently upgraded to PLUS D from wants to get his microdrive and Tasword 3 files onto disc. Well you have two problems. The first is to get a working version of Tasword 3 for the PLUS D. I believe that there are conversions floating around but I don't know of any "official" sources, or you could get hold of Tasword+2 which uses the same file format (assuming you have a +2). Next you have the very arduous job of moving your text files onto disc. With the DISCIPLE this wasn't too hard as you can connect the Interface 1 onto the back of a DISCiPLE but, as you have the PLUS D, I am sorry to tell you the only way is to load each file from microdrive and then save it to cassette from within Tasword 3. This is a long and dreary job but should only need to be done once and it does leave you with all your files on tape as a back-up. While I am on this subject has anybody out there got a routine to convert Tasword three to work with Uni-Dos? If so I would like to hear from them.

Kevin Gould has recently purchased ne OCP Art Studio and has two problems. First how to connect both a mouse and the PLUS D to his Spectrum, and second how to get the print routines to work with the PLUS D. First answer, you need a Twoface to connect both devices. Bad news is it never sold well and is now out of production, I suggest you try placing a wanted advert in the Small Ads column of FORMAT. Next you need to build a printer driver for use with PLUS D. The conversion for Tasword 2 for more details or one of my through this for the OCP assembler. (I

I will kick off this month with a with the Style Writer is caused by the what a PLUS D is. If there is an option to use the Spectrum printer then try that. Otherwise you will have to find out where in the program it overwrites the values in channel 3, as this is how most older programs invoked different printer drivers. Once found then stop the channel from being changed and you should be able to get it working.

> A problem with the Sam dump routine now. This from Ron Deeks who cannot get a reasonable shaped dump from the routine. I believe the routine uses the ESC \* 4 sequence to graphics. If this is changed to ESC \* 5 you should get a better shape picture. The reason for using the former is that not all printers can use the 5. To change it use POKE SVAR &24,5.

An old letter that must have fallen down the back of my "in tray" from M.O'Connell who asks if FORMAT has published a comprehensive list of the PLUS D pokes. It certainly has, the DISCIPLE ones (no real difference) were published in Vol 1 issue 2) and other articles spread about in volumes one, two and three cover things very well. The reviews of the Sam Coupé have been appearing for almost three years now. Thats a lot of back issues know, but they are worth it (honest).

Mr Webster from NSW in Oz has sent in a monster letter which all boils down to how do I make Tasword 2 and the Kemsoft CAD program work with a the PLUS D, see FORMAT volume 1 issue was outlined in this very column only a few months ago and to repeat it help pages where I went would only be a bore. The Kemsoft CAD program was sold in several versions forget which issue). Also your problem including one for the PLUS D. You will

need to get hold of this version or look at the other bits in the ports. mod the basic lines of your current One day I will. version. All of your other problems come down to the correct setting of back issues for you too.

A regular writer from Manchester has come up against by own nemisis on the Sam. The NOT UNDERSTOOD error. There are many reasons for this wicked report not all of them are valid. It opening and closing channels. It is supposed to be fixed if you are using ROM version 3 and Masterbasic version If you are, then the polite thing to do is create a disc with the for any outstanding bugs in the Sam.

Martin Hofbaur asks why it is that, his system file, booting the machine time back will track down all with the printer switched off will crash the machine. I can only assume remove the programs but something.

Нe also has problems with GENS4/MONS4. From your description you are not using the DISCiPLE version of the program. The interface 1 version will not work correctly.

He also has this tip for anybody using a NEC printer. These will not support the ESC \* 5 command (remember that from the last page). Well he tells me it does use the ESC \* 4 so using this sequence for graphic dumps will give a reasonable result.

And lastly he asks for info about Nev Young (Format Help Line), the DISCIPLE ports and how to use 70, Rainhall Road, them. This will have to wait as the Barnoldswick, commands for the 1772 disc controller Colne, chip takes 16 pages of its own manual, and that is before you even start to BB8 6AB.

Another problem with the Sam dump the auto line feed and the POKE @ routine. It only gives a black and values as detailed also a few issues white dump even on a colour printer. ago. You may already have seen these Quite right, thats what its supposed by now and be working. If not then its to do. PBT sell a colour dump utility. They advertise somewhere in this issue.

D.Sheperd of Bristol has corrupted discs but he doesn't understand why they do what they do. When the disc is catalogued even is often caused by the program getting though it has many files on the disc corrupted when it is moved up and down it shows huge amounts of space left. in memory during operations such as Often more that the disc had in the first place.

Each file on a disc has two bytes in the directory that show the number of to do is create a disc with the sectors that it uses (the two bytes program on, and instructions of how to after the filename). These can become recreate the fault. Make sure that the corrupted. When you CAT a disc these fault happens every time. Then send bytes are added together and the total lot off to Dr A.Wright at subtracted from the space on an empty Betasoft. He is always on the look out disc. However due to the corruption the answer goes negative and so the CAT will show a very large amount of space left. To find the offending now he has typed in the upgrades to programs the KA program published some corruptions. The only fix is often to because you have mistyped loading it into the machine and then resaving it will also fix the disc.

> Well after last month when I only answered one letter I hope I have made up for it this month by answering so many. I also hope the replies were not too brief.

> Meanwhile keep the problems coming in, remember I don't have a total library of every program ever issued for the Spectrum & SAM. So if your problems are software related make sure you enclose as many details as you can. Send your problems to:-

### SAM MasterBASIC

It's here! The program that gives your Coupé a host of new and extended commands and functions for Sound, Graphics, Editing, File compression, Data-handling and Printing!

### HIGHLIGHTS:

 INTERRUPT-DRIVEN SOUND SYSTEM. Allows complex tunes and sounds to be generated as a "background" task.

 INTERRUPT-DRIVEN PRINTING. Lets you do something else while your printer works. Compatible with parallel and serial printers, DUMP, Tasword, SAM Scratch, etc. Built-in serial printer driver.

• SHADED SCREEN DUMPS. All screen modes, wide range of sizes, any screen area.

 IMPROVED EDITOR. Last line recall, word movement of cursor, greater speed. JOIN or SPLIT program lines.

• SPLIT-MODE SCREENS! E.g. allows MODE 3 text and MODE 4 graphics

simultaneously.

- COPY between SCREENS, whatever the MODE. Improved PUT and POKE. Flexible CSIZE for glant characters or 42 chars/line mode. Switchable alternate UDG set. Screen address function.
- HIDE PART OF THE PROGRAM. Safe from NEW, LIST, LOAD etc. Add your own resident commands and functions! New structured Basic commands: EXIT FOR, EXIT DO, EXIT PROC.

• TRACE PROGRAMS. Line and statement number display, with delay or single

stepping.

- AUTOMATIC FILE COMPRESSION OPTION. Squashes screens, code and arrays as you SAVE. Automatic expansion with LOAD. Can give BIG savings on disk space and improve loading time.
- FASTER MERGE and DIR (drive). When used with MasterDOS, boosts RAMdisk speed and enhances INP\$, DIR\$, FSTAT, OPEN etc. When used with the SAMBus, supports precision timing with the clock.

• SEARCH AND/OR REPLACE. List, change, edit variable names, strings, procedure

names, keywords etc. Fast and flexible.

 LIGHTNING-FAST ARRAY SORT. 200 strings SORT in under half a second! SORT any part of an array on any substring. Case sensitive or insensitive options.

LIGHTNING-FAST ARRAY SEARCH. Search 1000 strings in a third of a second.

 JOIN arrays or strings. DELETE parts of arrays or strings, EDIT existing variables, FORMAT numbers with USING\$, CASE CONVERSION, SEARCH memory and MANY MORE FEATURES!

The program requires ROM 20 or later, and SAMDOS or MasterDOS. It combines with DOS to give a convenient BOOTable file. The new features are fully explained in a 50-page manual, and the disk includes example programs.

MasterBASIC costs just £15.99 Inclusive of postage and packing. (£16.50 in Europe, £17.00 elsewhere.)

Make cheques and postal orders payable to: BETASOFT, 24 WYCHE AVENUE, KINGS HEATH, BIRMINGHAM, B14 6LQ

Still available: The Renowned BETA BASIC 3.0/4.0 for 48K/128K+/+2 Spectrums adds well over 100 new commands and functions to Spectrum Basic. Versions available for Disciple/Plus D, Opus Discovery, or Microdrive, Price: £15.95. Also BetaDos for the Plus D. Price: £9.95.

### Software for the SAM COUPE

£12.50 8ሓ2ទ

SC\_FILER

A POWERFUL SAM DATABASE





MAIN FEATURES

99% Machine code, Massive capacity storage 128K(256K Sam),384K(512K Sam),Data compressed Displays 4 different Mode 3 layouts, you define fields of any size,position,colour and charset, Auto sorting on any field, search buffer finds records you want, Lprint upto 4 different layouts

SC\_FILER the Database program, is a very easy to use, yet powerful and flexible enough to keep any type of information you need, from a simple Address file to business files for Clubs and small Companies. From a touch of a key you can add, edit, insert, Wipe, List and Search, also SC\_FILER can be used as a mini word processor with its word wrap, justify editing features. SC\_FILER comes with a 25K demonstration Z8C MC database and a 20 Page professional Manual. I can also convert your GM\_BASE and LERM Address Manager files to use on SC\_FILER.

£12.50 8ሗ2ទ

SC\_ASSEMBLER

MAIN FEATURES

99% Machine code, 64 col friendly auto tabbing editor for ease and speed, Recognises the full 798 opcodes, incl 120 undoc, Assembling on pass one gives code start, end, no of bytes, Full listing to screen/printer, buffer search, Store 96K source, 40K Assembled code (256K Sam), 288K source, 64K Ass code (512K Sam), Data Compressed, incl Dissasembler.

SC ASSEMBLER is a very easy to use editor Assembler, just type in the text even with no spacing and SC ASSEMBLER will reposition and do a comprehensive check, if any errors displays in clear english what is wrong, easy enough for the beginner, yet powerful enough for top programmmers who have already used my Assembler to program Top Sam games. With Source files to get you started and a professional written 45 page Manual you can't go far wrong.

£1.50 8429

SC\_PD1

on Disc with 14 page Menual are the following (avail elsewhere on PD) SC\_SPECLONE, SC\_COMPRESSOR, DISC DIRECTORY UTILITY.

60p EACH



PRE-FORMATTED 3½DSDD 135tpi SAM COUPE DISCS, READY TO USE IN COLOURS WHITE BLACK RED ORANGE YELLOW GREEN

£5.50 SAMTCOUPE £6.50

£7.50

QUALITY DUSTCOVERS IN PURE WHITE WITH BLUE TRIMMING WATERPROOF, MACHINE WASHABLE, NON SHRINK, NON FADE, NON TEAR IF ORDERING MONITOR OR PRINTER PLEASE STATE MODEL

FAST ORDERS Need any of the above items quickly, then just phone from 6pm-7pm First thing next Morning your order will be despatched, when goods reach you, just send a cheque or postal order for invoiced items.





## YOUR LETTERS



Dear Editor,

I am writing to say that I have been partly successful in getting a Jupiter Ace ROM image to work on SAM.

Only partly successful because I have not yet managed to get the LOAD and SAVE commands to work, and the Ace ROM insists that SAM's "Z" key is symbol shift.

The Ace was designed by Richard Altwasser and Steven Vickers of Spectrum fame, and in many ways it is similar to the Spectrum beneath its Forth exterior, but in other ways I find it more like the ZX81.

The Ace stores its "Video RAM" as a series of ascii codes put into the 768 bytes starting at location 9216. I have persuaded SAM to display this Video RAM by adding a short machine code routine to the Ace's RST 38H interrupt routine. At each interrupt, one line of the Ace's video RAM is printed in turn to SAM's screen in Mode 2. At the moment satisfactory, but I feel it could be improved.

I know the Ace was very much a minority computer, but I have always enjoyed programming in Aceforth. If there is anyone out there who might be interested in Ace emulation, or has any suggestions on how LOAD and SAVE might be made operational, I should be pleased to hear from them.

#### Yours sincerely, John Avis.

It is a long time since I've seen someone working on the Ace but I'm sure there is more interest in the use of FORTH. Anyone who can help John can write to him via FORMAT. Ed.

#### Dear Editor.

Having purchased Samtape 2, with the intention of converting Tasword 2, for use with my SAM, I duly followed the instructions and customized my new version. It worked perfectly on SAM. However, since I am a bit thick, when

it comes to computing, I wondered how I was going to get all my existing Tasword code files, previously created on 5.25" discs with a 48k Spectrum and DISCIPLE, transferred to 3.5" discs and up and running on SAM.

For the benefit of other members who may, like me, be complete dunces when it comes to computing, I shall explain: Load the converted version of Tasword 2 on SAM (created by SAMSPEC). Exit to menu and press "b" (returning to SAM basic). With the external 5.25" drive attached, do a DIR 2, then enter DEVICE d2, Load the code file required by entering LOAD "name" CODE (65536 + 32000), x, where x is the length of the original code file, since code text files are saved at address 97536.

The code file previously saved on the DISCiPLE can then be accessed by RUN on the SAM which takes you back to the Tasword 2 text file. By then following the normal commands the text file can then be saved to disc on SAM.

It all worked perfectly, although this may seem obvious to many members I am sure there must be others like me who are not whizkids!

Keep up the good work, any chance of following up the original article on expanding Tasword 2 written by Ken Elston (August 1988 issue).

### Yours sincerely, A.H. Jenkins.

Many thanks Mr Jenkins. I would add that for those of you without the external drive interface files can be transferred in the same way via tape.

Sorry but there is no plan to follow up Ken's article as, in the end, there was little interest from readers. Ed.

#### Dear Editor,

Please can you tell me what the names are of the two characters, often featured on the cover of FORMAT, if they have ones. How about a small, regular, light hearted comic strip

every month in FORMAT featuring these two characters. I hope you can tell me.

### Yours sincerely, Andrew Jones.

Jon Nixon, artist extraordinaire, who does the front covers for FORMAT does have names for them. But just to make life interesting lets have a few suggestions from readers. Each entry on a post card (one pair of names per card please but you can enter as many times as you like) to arrive here by first post on Monday 15th December.

I will get Jon to sellect a winner time for the Feb'92 issue. To make things worth the effort I will give a prize of a full years subscription to the lucky winner.

As to a regular cartoon strip, well have been trying to persuade him to do one for a long time. Jon claims that with Scuba diving, Wind surfing and several other calls on his time he is just too busy - still I will keep trying. Ed.

### Dear Editor,

Could you please print the following in an edition of FORMAT. Just a quick word on logo-maker. It is a pleasure in such a sensible magazine to see a useful program such as this with clear explanations - now on with my letter.

Is there anybody out there who may have, knows of, of where I can obtain a 3" FD1 Amstrad Floppy Disc Drive and SII Interface. No. I have not changed over to Amstrad, just a 128K+2a (black case) Spectrum to replace my dead 48K. I have the PLUS D 3.5" Disc System but am told that it can only be used in 48K Mode on the +2a. The FDl is for Thankfully I can 128K Mode. continue with FORMAT as Amstrad had include the 48K Speccy the sense to the +2a-unlike some BASIC manufacturers. What did happen to the AMX (I think) system of same software irrespective of machine?

Next, as FORMAT covers Spectrum and SAM users only would it be possible to produce FORMAT on 3.5" disc - as a I used to based magazine. subscribe to a one-make user group which produced their monthly on a 5.25" disc which was done in two ways. a) Each month the disc was returned contribution in? As yet I've

for the next edition, the contents being copied from a master floppy disc. b) For a small extra charge a new disc was sent to you each month. The magazine was well written and was menu-driven. Programs such Logo-Maker were already on disc as a programme with the explanation in the magazine, how it worked I am unsure of as it needed no additional software such as a W.P. Could this avenue be explored, what do you and other readers think of the idea?

Finally, a quick last one. I seem to Sinclair remember sometime ago a Professional Computer, I believe black cased - any info on it?

### Yours sincerely, Kevin Gould.

As far as I know Amstrad never got round to producing an external disc drive for the +2a. Still 48K is the real mode for programming. I don't reference to AMX, understand the perhaps you can write in again with more explanation.

Next, I think you miss the point of FORMAT. We exist to pass on ideas, to help readers learn about programming and how to use their computers. Yes I could produce FORMAT on disc, it would be easier for me. But unless you read things and type in programs you will never advance, you would just sit there and absorb other peoples So no - FORMAT will stay on efforts. paper, even though it is more work for

The Sinclair PC200 is no longer available and the only person I know with one is an overseas Several times I have asked for someone to lend me a manual and a set of system discs so I can copy them for him but either nobody owns a PC200 or they are all to mean. Ed.

#### Dear Editor,

A few random thoughts to enclose with my renewal.

- Keep up the good work even though FORMAT's arrival can mean the entire family is neglected until I've read at least the Help Page and Short Spot!
- can you accept media 2. What

printer or WP package for SAM but could supply disc from IBM PC packages?

- 3. This month Nev Young's HELP PAGE did an excellent intro on IF THEN ELSE and BOOLEAN expressions. Could follow up with similar to cover DEF PROC, LOCAL, REF etc., so I can really understand PROCEDURES. Α example using all features would do. Similar on SOUND and ON ERROR would help.
- 4. How about a "Which" style guide to printers - mainly 'cos I'm thinking of buying one. 5. I'd like to see more hardware articles particularly SAM. Clearly you rely on readers so I see the problem.

### Yours sincerely, Alan Harper. (A well satisfied customer)

Another long letter, but I like it. Having said that could readers try to keep their letters as short possible so I can get more in. Each month I have to omit so many.

Still Alan, if you fancy writing something for FORMAT I can accept article on IBM 5.25 or 3.5" discs provided the text is saved as an ascii file. The same applies to Spectrum DISCIPLE or PLUS D discs and SAM discs. I can also accept BBC text files on 5.25 single density. Sorry fit on these pages. but no +3 3 inch discs please. If you supply a printed copy at the same time there should be no problems. Program material needs be on DISCIPLE/PLUS D or SAM discs.

Finally if readers would like to good and bad) with printers I will try possible. to get them into print.

### Dear Editor,

I note, in the advertisement in FORMAT Readers Services October 1991 for the SPI, a claim that information can be read into a SAM Coupe "from almost ANY other computer".

I am hoping to be able to set up information exchange between either my Spectrum 128K or SAM and an EPSON HX20 lap-top computer. Both the EPSON and the Spectrum have RS232 interfaces, the possibility of serial interchange, but of course SAM does

not have a built-in serial port, nor does your SPI. Presumably the SPI can only communicate with another computer with a Parallel printer interface? I should be grateful for any information on these points that you can provide.

### Yours sincerely, Alan D.Cox.

Well we do say ALMOST any other computer, but as the vast majority of computers have centronics/parallel interfaces I think the statement is a good one.

The HX20 only has the serial port built in but there was an external parellel interface available at one time. If you really must use RS232 then you will need the Comms interface from SAMCO. Ed.


### Dear Editor,

Just a short note re Brian Wright's letter in the last issue of FORMAT. Spectrum rubber keyboards can replaced by R.A. Electronics of 133 London Rd., LOWESTOFT, Suffolk NR33 OAX. (0502 566289).


Yours sincerely, Clyde Bish.

Letters may be shortened or edited to

This is YOUR letters page so it is up to you, our readers, to fill it. Send your letters, on any subject you feel would interest other readers, to our usual address, keep them as short as write in with their experiences (both you can so we can fit in as many as



'Trouble is, they never taste as good as they look!"



# New tes

### LONDON NOV. 3

ROYAL HORT/CULTURAL HALL GREYCOAT ST - VICTORIA TUBE

### MIDLANDS▶NOV. 10

NATIONAL MOTORCYCLE MUSEUM JUNCTION 6 M42

### SCOTLAND DEC. 1

CITY HALL CANDLERIGGS. GLASGOW

### LONDON DEC. 14

ROYAL HÖRTICULTURAL HALL GREYCOAT ST. VICTORIA TUBE

### NORTH DEC. 15

UNIVERSITY OF LEEDS SPORTS CENTRE CALVERLEY STREET

# AMIGA, PC, ST, CONSOLES, 8 BIT.

Huge savings on everything computing.

Sole agent for advance, no queue tickets and stand sales; JRMH.

Tel·0225·868100 Fax·0225·868200

- ADMISSION £4.00.
- ▶ STANDS FROM ONLY £60.00.
- ▶ ALL FAIRS 10AM 4PM.
- AMPLE CAR PARKING AT ALL VENUES.

The All Formats Computer fair is owned and organised by Bruce Everiss.

# N E W S L I N E 0898 299 389

Proprietor Bruce Everiss, P.O. Box 71, Bishops Itchington CV33 0XS CALLS CHARGED AT 36p PER MIN CHEAP RATE & 48p ALL OTHER TIMES.

### FORMAT BACK-ISSUES

All issues, from Volume 3 Number 1 right up to the latest issue, are still available. To order quote the Vol No and Issue No. Price £1.50 each, (5 or more £1.25 per copy)

Volume 1 and Volume 2 of FORMAT now HARDWARE available only as complete volumes. Order Code FBI-V1 (Vol.1) Price £10.00 Order Code FBI-V2 (Vol.2) Price £12.00 A

### FORMAT BINDERS

Hardcover binders to protect your valuable magazines. Each will hold 12 issues, easy to insert/remove. Order Code FMB-01

### CONVERSION SOFTWARE

For DISCIPLE or PLUS D (supplied on tape). You must have the original tape copy of the software to be converted. Most require latest version of DOS.

ARTCON 48 Converts the 48k OCP ART STUDIO to disc operation. Order Code FST-02

TASCON 128 Converts TASWORD 128 disc. All features retained. Order Code FST-05 Price £4.50

TASCON +2 As TASCON 128 but for converts TASWORD +2 to disc. Order Code FST-06

### LATEST DOS VERSIONS

G+DOS 2a for PLUS D (ROM 1a) Order Code FST-90 Price £4.50

GDOS 3d for DISCiPLE (ROM 3) Includes new set-up program, far easier to use. Order Code FST-91 Price £4.50

### SAMSPEC SOFTWARE

SAM + Spectrum software on one disc.

FONT LIBRARY #1. 100 screen fonts Plus support software, easy to use on either computer. Supplied on 80 track disc (state 3½" or 5½" on order) or special +3 disc (Spectrum files only) Order Code SSD-01 Price £6.95

MONEY MANAGER Advanced Personal Budgeting System, Spectrum version requires 128k/+2 (not +3) Supplied on 80 track disc (state 3½" or 5½") Order Code SSD-02



S.P.I. - SAM's Parallel Interface. full feature Parallel Printer Interface. Totally compatible SAM's ROM and DOS printing routines and with utility programs like FLASH and TASWORD 2. The interface has the advantage of being added Price £4.50 DIRECTIONAL so allowing information to be read into your Coupé from almost ANY other computer. Uses standard BBC printer lead (see below). RRP £21.95 Order Code SPI Price £15.95

### PRINTER LEAD

Top quality parallel printer lead (BBC Standard). 2 meters long. For use with DISCIPLE, PLUS D or SAM. Price £4.50 Order Code PPL-01 Price £7.95

### to SAM Coupé SOFTWARE

### DRAGON TILES

game. Always thinking man's The different, always taxing, the most addictive game so far written for SAM. Price £4.50 Supplied on 3.5" disc. (tape soon) Order Code SCD-01 Price £6.95

#### SAM DEMO DISC #1

Utilities, demos, screens, a game, and lots more. A real bargain. Order Code SCD-02 Price £1.50

### ORDERING

All prices include UK Postage and Packing. Overseas readers please add 10% to total order for extra postage. Please WRITE YOUR ORDER, ON A PIECE OF PLAIN PAPER, and mark envelope ORDER.

Clearly state Order Code; Title; Quantity required; price & add any postage as above. Remember to quote your membership number or we can't send out your order. Payment in STERLING by Cheque (UK bank), P.O. Euro Cheques or Cash. Make cheques payable to FORMAT Publications. Payment MUST accompany order, do not send by different route.

Please allow 28 days for dispatch. Shortages or non-delivery should be reported within 14 days. FORMAT Publications will not be held liable for delays or Price £12.95 non-delivery due to circumstances beyond its control.

Specialist Software thats too good to miss

At BetterBytes we LOVE computers & computing. That's why we've mase it our business to write top quality programs that are easy to use, have great graphics. & give powerful performance for Plus D & Dicciale. Because our programs are specially written to get the most from your siecs & drives, we lead the way with inevative software that's hard to beat.

We were the FiRST to bring a real disc drive environment to the Spectrum. We were the FIRST (& only) to offer an inovative & genuinely useful DISC MANAGER System for Plus D & Disciple.

We were first to effer a commercial quality Filing System, which will handle an unlimited amount of virtually ANT type of info, by storing data on disc, rather than in memory. FileMASTER is used by Schoole, Doctors, Businesses etc. & many Home Harra & Collectors

Here at Betterbytes we think 'WHAT is' a lot. This we believe, is one of the main keys to of the main keys to better programs, and its the users of our software who reap the benefits from all of our efforts. Our target le programing axcellence. We aim for our programs to become outstanding additions to Ф our software collection. Experience has shown that Betterbytes programs hit the mark, and are NOT cast aside, hardly ever to be used again.

we believe our software is an investment which is repaid, time and time again over the years... Thats because our programs have inevation, thought and many 'WHAT IFS' built right into them.

Software of this special quality can't be written overnight. BetterBytee rograme can take a long lime to write... because we put so much into them.

We were FIRST to offer a real word
Processor re-written specially
for Plue D & Disciple,
and are etill the only
software house within
the whole Spectrum
range, to offer a large
built in THESAURUS.
Thate TWO FIRSTS for our
popular pregram FASTWORD PLUS.

BetterBytes dont just write progs for customers to use... we write them for customers to use and ENJOY. Our customers to use and Erijut.
Our software is easy to
operate, is very friendly
with excellent graphics
and has enjoyment built
right in I Get added power and
pleasure from your Disc Drive/s.

We were the FIRST to bring a we wore the riks to oring a program to help organise the files on your discs. The budget priced DISC ORGANISER plays an essential part in any users collection, with routines that simplify and speed up file Maintenance on the Plus D/Disciple. If you LOVE using your Spectrum with Pius D/Disciple, then one of the best investments you can make is a BetterBytes software purchase.

Get a complete profile of your disc collection - ON ONE DISC. Pinpoint location of any prog FAST. Sufte of 5 proge.Tetal control. Only £12-95

Organise the content of your discs. Ideal Housekeeping Tool.Disc-Doctor with Sector Check/Repair. Recover. Fast load & much more. Value £5.

Unlimited data storage.Fast Search & Sort. Tailor to sulf your needs... EASY TO USE. Pull-down Menus & Windows, Print opt. Only £8-95

#### RD 0

A unique package, Wordprocessor + bulit-in Thesaurus I find related words. Check spelling/meaning etc. Needs Tasword2 code, Only £9-95

### SC MA

Disc copier and Toolkit, Minimises disc swapping. Multiple Load/Save Copy in ANY order.Disc/Sector/file checks. Intelligent file recovery. Bad sector Lockout etc.Only £ 10-95

### DIS

More than 9 useful proge on i disc. Inc AUTOBOOT, a blisteringly fact Cat-Leader, worth the price of this disc alone. A real Treasure Trove of worth-while utility programs.

WHEN ORDERING Please give FULL details of Interface & Drives.

COMING SOON!

If you've read this Ad, you wont be surprised to learn, that, after months of work, we're still developing ideas for our latest creation! Thats because we want our first SAM title to be EXTRA special. We're building greater power, ease of use and that special BetterBytes quality, right into the program. As you know it takes time to write something thats really good.

Herea one program that is definitely worth waiting for !

10 SPITTAL TERRACE · GOSFORTH NEWCASTLE UPON TYNE NE3 1UT - TEL: (091) 285 6185 2 PLUG TAGS \*
FREE WITH EVERY
PROGRAM!

Plug identification tage help avoid appliance leads setting mixed up & give greater electrical safety. Scene courses serv.

Stocks of computer related titles are limited but others appliance titles (2 per ferred ordered). Pot lick fittles is for available for UK use only.

Your ATWAYC GET YOU ALWAYS GET BETTER VALUE FROM BETTERBYTES

200